#### IDENTITY GUIDELINES V1.0

# WOGA CAMPUS

	Concept	03
2	Logo	05
	2.1 Primary Logo	
	2.2 Stacked Logo	
	2.3 Stroke Weights	08
	2.4 Clear Space	
	2.5 Strapline	
	2.6 Colour Variations	13
3	Colour	17
	3.1 Primary Colours	
	3.2 Secondary Colours	
4	Typefaces	20
	4.1 Primary Typeface	
	4.2 Matching Stroke Weights	22
	4.3 Secondary Typeface	23
5	lmagery	24
6	Appendix	26
7	Contacts	33

## <sup>01</sup> CONCEPT

Nadi are the channels through which the energies of the body flow, connecting at special points of intensity called chakras. The Yoga Campus logo is inspired by these invisible energy channels, its airy letterforms existing mostly in whitespace.

The use of typography, colour and graphic elements all reflect the open, friendly but confident logotype.



# 02 LOGO



This is the primary Yoga Campus logotype and should be used on all applications except occasions where horizontal space is limited (for example when appearing in a group of sponsor logos). In these instances, the stacked version should be used.



The stacked logotype is for use in instances where there isn't sufficient horizontal space for the primary logo.

To ensure the best possibility quality of reproduction, both the primary and stacked logos are available in two different stroke weights. The thin version of the primary logo should be used when reproduced at a width of 40mm or above.

The thick version should be used when reproduced below a width of 40mm or in instances where there is a chance of losing detail, e.g. engraving, screen-printing, sign-writing.

**NB** The primary logo should never be reproduced at a size smaller than 30mm in width.

# YOGACAMPUS

Thin For use above 40mm wide

# YOGACAMPUS

Thick For use below 40mm wide

The thin version of the stacked logo should be used when it will be reproduced at a width of 30mm or above.

The thick version should be used when reproduced below a width of 30mm or in cases where there is a chance of losing detail, e.g. engraving, screen-printing, sign-writing.

**NB** The stacked logo should never be reproduced at a size smaller than 20mm in width.



Thin For use above 30mm wide




Thick For use below 30mm wide

It is important to maintain a clear margin of empty space around the logo in all its applications. This space must be kept free of text, photographs, illustrations or anything else that may appear near the logo. Keeping a consistent empty space around the logo enhances its appearance and helps it to be positioned correctly.

The minimum clear space for the Yoga Campus logo is equal to the width of its capital O character. The same clear margin applies to the stacked version of the logo.

# OYOGACAMPUS



Clear Space Equal to the width of the Capital O

A locked-up version of the logo with the Yoga Campus strapline 'Sharing Knowledge' is available for use. This should be used in instances when the strapline will not be visible elsewhere. However it is equally acceptable for the strapline to appear independently of the logo (see nest page).

NB The strapline is set in Gravur Condensed Regular, the primary Yoga Campus typeface. For a detailed explanation of the Yoga Campus typography see p19.

# YOGACAMPUS SHARING KNOWLEDGE



Locked-up Version To be used when the strapline is absent elsewhere

Alternative arrangements with the strapline are also acceptable. In these cases, the strapline should be set in black or white rather than green. The strapline can also appear on a different surface to the logo.

## YOGACAMIPUS I

SHARING KNOWLEDGE

Alternative arrangement with strapline



YOGACAMPUS

Elizabeth Stanley Director Office 10, Redan House 27 Redan Place London W2 4SA

+44 (0)20 7042 9902 elizabeth@yogacampus.com www.yogacampus.com

Business card front and back

Green and black are the primary colours for the Yoga Campus logo and should be used in all general applications.

However, the word Campus may appear in any of the secondary colours when it relates specifically to the course type denoted by that colour. For example, Campus will be blue on literature relating to workshops. For applications that relate to more than one course type, the primary colours should be used.

**NB** For a detailed explanation of the Yoga Campus colours see p16.

YOGACAMPUS YOGACAMPUS YOGACAMPUS YOGACAMPUS YOGACAMPUS YOGACAMPUS

The same colouring system applies to stacked versions of the logo.

The Yoga Campus logo should be reproduced in full colour wherever possible. However, in instances where colour reproduction is impossible, a greyscale version of the logo is available.

A negative greyscale version of the logo is also available, to be used where necessary on dark backgrounds.





= 35% K

Negative Greyscale For use on dark backgrounds

The stacked logo is also available in greyscale and negative greyscale.



**Greyscale** For use where colour reproduction is impossible



Negative Greyscale For use on dark backgrounds

# 03 COLOUR

There are three primary Yoga Campus colours. They should be used for all communications and material which does not directly relate to a specific course type. Different colour values should be used depending on the format and production method.

#### **Pantone**

If possible then the Pantone references for each colour should be used. This is only possible through lithographic printing.

#### СМҮК


The CMYK values should be used when printing spot colours (Pantones) isn't possible. Anything printed digitally will be printed in this way.

#### **RGB**


For use on screen only.



Black RGB 00, 00, 00 CMYK 0, 0, 0, 100 Pantone Process Black



White RGB 255, 255, 255 CMYK 0, 0, 0, 0 Pantone NA



**Green RGB** 0, 156, 124 **CMYK** 82, 5, 56, 0 **Pantone** Green U

The five secondary Yoga Campus colours, along with black and white from the primary palette, should be used for all communications and material relating to their designated course type.

**NB** For communications which relate to a mixture of different course types, the primary colours should be used.



Workshops RGB 214, 43, 107

CMYK 5, 87, 24, 0 Pantone Rubine Red U



Intensives

RGB 133, 78, 124 CMYK 42, 70, 22, 0 Pantone 7656 U



**Specialist Courses** 

RGB 0, 111, 184 CMYK 85, 40, 0, 0

Pantone Process Blue U



**Teacher Training Diploma** 

RGB 255, 108, 59 CMYK 0, 60, 70, 0 Pantone 1585 U



**Therapy Diploma** 

RGB 114, 104, 78 CMYK 46, 42, 63, 10 Pantone 7756 U

## 04 TYPEFACES

The primary Yoga Campus typeface is Gravur Condensed Regular, designed by Cornel Windlin and available from Lineto type foundry (lineto.com).

It should be used for headings, always in uppercase, always set solid (i.e. the line-height is equal to the size of the typeface) and with wide letter-spacing. Headings should be coloured using the appropriate Yoga Campus colour.

# GRAVURCONDENSED REGULARABCDEGHI JKLMNOPQRSTUVWX YZabcdefghijklmnop qrstuvwxyz0123456 789!a£\$%&\*?/

**Primary Typeface** Gravur Condensed, used for headings

Where a heading appears alongside the Yoga Campus logo, the thickness of the strokes should be matched as closely as possible to the strokes in the logo. This should be done optically rather than mathematically, so that strokes appear to be the same weight. In order to match the strokes effectively, it may sometimes be necessary to use different weights of Gravur Condensed (e.g. Light, Bold).

Where appropriate, the stroke weights of other graphic elements, such as rules or line illustrations, should also be matched to the logo. This does not apply in cases where a greater degree of contrast is desired.



Stroke weights should be matched optically

The secondary Yoga Campus typeface is Roboto, designed by Christian Robertson. It is an Open Source font, available for use in print and on the web from Google Fonts (google.com/fonts).

The secondary typeface should be used for body copy only. When setting body copy, readability is the prime concern. The text should always be set flush-left. Never stretch or distort the type and always use an appropriate line-height, in proportion to the size of the type. For example, 120% of the point size. Body copy should usually be set in black.

Where subheadings are required, Roboto bold may be used, set in the same size as the body copy and coloured.

NB In communications where it's not possible to use Roboto for body copy (e.g. emails), a substitue system font such as Arial should be used.

## RobotoRegularABCDEF GHIJKLMNOPQRSTUV WXYZabcdefghijklmno pqrstuvwxyz01234567 89!@£\$%&\*?/

Secondary Typeface Roboto, used for body copy

## 05 IMAGERY

Photography must always be presented in black and white (greyscale). Images are most effective when used alongside strong blocks of colour or coloured headings. The chosen images should be empowering, peaceful or dynamic. It is also acceptable to use portraits of instructors where necessary. These should also be black and white.









## OB APPENDIX

Primary Logo files for print Yoga Campus Logo Files > Print > Primary Logo

#### YOGACAMPUS

YC-Logo-Green-CMYK.eps YC-Logo-Green-Spot.eps

#### YOGACAMPUS

YC-Logo-Green-Thick-CMYK.eps YC-Logo-Green-Thick-Spot.eps

#### YOGACAMPUS

YC-Logo-Red-CMYK.eps YC-Logo-Red-Spot.eps

#### YOGACAMPUS

YC-Logo-Red-Thick-CMYK.eps YC-Logo-Red-Thick-Spot.eps

#### YOGACAMPUS

YC-Logo-Purple-CMYK.eps YC-Logo-Purple-Spot.eps

#### YOGACAMPUS

YC-Logo-Purple-Thick-CMYK.eps YC-Logo-Purple-Thick-Spot.eps

#### YOGACAMIPUS

YC-Logo-Blue-CMYK.eps YC-Logo-Blue-Spot.eps

#### YOGACAMPUS

YC-Logo-Blue-Thick-CMYK.eps YC-Logo-Blue-Thick-Spot.eps

#### YOGACAMPUS

YC-Logo-Orange-CMYK.eps YC-Logo-Orange-Spot.eps

#### YOGACAMPUS

YC-Logo-Orange-Thick-CMYK.eps YC-Logo-Orange-Thick-Spot.eps

#### YOGACAMPUS

YC-Logo-Brown-CMYK.eps YC-Logo-Brown-Spot.eps

#### YOGACAMPUS

YC-Logo-Brown-Thick-CMYK.eps YC-Logo-Brown-Thick-Spot.eps Primary Logo files for print Yoga Campus Logo Files > Print > Primary Logo YOGACAMPUS

YC-Logo-Grey.eps

YOGACAMPUS

YC-Logo-Grey-Neg.eps

YOGACAMPUS

YC-Logo-Grey-Thick.eps



YC-Logo-Grey-Neg-Thick.eps

#### **Stacked Logo files for print**

Yoga Campus Logo Files > Print > Stacked Logo

## YOGA CAMPUS

YC-Logo-Stacked-Green-CMYK.eps YC-Logo-Stacked-Green-Spot.eps

#### YOGA CAMPUS

YC-Logo-Stacked-Green-Thick-CMYK.eps YC-Logo-Stacked-Green-Thick-Spot.eps

## YOGA CAMPUS

YC-Logo-Stacked-Red-CMYK.eps YC-Logo-Stacked-Red-Spot.eps

#### YOGA CAMPUS

YC-Logo-Stacked-Red-Thick-CMYK.eps YC-Logo-Stacked-Red-Thick-Spot.eps

## YOGA CAMPUS

YC-Logo-Stacked-Purple-CMYK.eps YC-Logo-Stacked-Purple-Spot.eps

## YOGA CAMPUS

YC-Logo-Stacked-Purple-Thick-CMYK.eps YC-Logo-Stacked-Purple-Thick-Spot.eps

## YOGA CAMPUS

YC-Logo-Stacked-Blue-CMYK.eps YC-Logo-Stacked-Blue-Spot.eps

## YOGA CAMPUS

YC-Logo-Stacked-Blue-Thick-CMYK.eps YC-Logo-Stacked-Blue-Thick-Spot.eps

#### YOGA CAMPUS

YC-Logo-Stacked-Orange-CMYK.eps YC-Logo-Stacked-Orange-Spot.eps

#### YOGA CAMPUS

YC-Logo-Stacked-Orange-Thick-CMYK.eps YC-Logo-Stacked-Orange-Thick-Spot.eps

#### YOGA CAMPUS

YC-Logo-Stacked-Brown-CMYK.eps YC-Logo-Stacked-Brown-Spot.eps

## YOGA CAMPUS

YC-Logo-Stacked-Brown-Thick-CMYK.eps YC-Logo-Stacked-Brown-Thick-Spot.eps

#### Stacked Logo files for print

Yoga Campus Logo Files > Print > Stacked Logo



YC-Logo-Stacked-Grey.eps



YC-Logo-Stacked-Grey-Neg.eps



YC-Logo-Stacked-Grey-Thick.eps



YC-Logo-Stacked-Grey-Neg-Thick.eps

#### Primary Logo files for screen Yoga Campus Logo Files > Screen > Primary Logo

#### YOGACAMPUS

YC-Logo-Green-RGB-400px.png YC-Logo-Green-RGB-600px.png YC-Logo-Green-RGB-800px.png

#### YOGACAMPUS

YC-Logo-Red-RGB-400px.png YC-Logo-Red-RGB-600px.png YC-Logo-Red-RGB-800px.png

#### YOGACAMPUS

YC-Logo-Purple-RGB-400px.png YC-Logo-Purple-RGB-600px.png YC-Logo-Purple-RGB-800px.png

#### YOGACAMPUS

YC-Logo-Blue-RGB-400px.png YC-Logo-Blue-RGB-600px.png YC-Logo-Blue-RGB-800px.png

#### YOGACAMPUS

YC-Logo-Orange-RGB-400px.png YC-Logo-Orange-RGB-600px.png YC-Logo-Orange-RGB-800px.png

#### YOGACAMPUS

YC-Logo-Brown-RGB-400px.png YC-Logo-Brown-RGB-600px.png YC-Logo-Brown-RGB-800px.png

#### **Stacked Logo files for screen**

Yoga Campus Logo Files > Screen > Stacked Logo

## YOGA CAMPUS

YC-Logo-Stacked-Green-RGB-400px.png YC-Logo-Stacked-Green-RGB-600px.png YC-Logo-Stacked-Green-RGB-800px.png

#### YOGA CAMPUS

YC-Logo-Stacked-Red-RGB-400px.png YC-Logo-Stacked-Red-RGB-600px.png YC-Logo-Stacked-Red-RGB-800px.png

#### YOGA Campus

YC-Logo-Stacked-Purple-RGB-400px.png YC-Logo-Stacked-Purple-RGB-600px.png YC-Logo-Stacked-Purple-RGB-800px.png

## YOGA CAMPUS

YC-Logo-Stacked-Blue-RGB-400px.png YC-Logo-Stacked-Blue-RGB-600px.png YC-Logo-Stacked-Blue-RGB-800px.png

#### YOGA CAMPUS

YC-Logo-Stacked-Orange-RGB-400px.png YC-Logo-Stacked-Orange-RGB-600px.png YC-Logo-Stacked-Orange-RGB-800px.png

#### YOGA CAMPUS

YC-Logo-Stacked-Brown-RGB-400px.png YC-Logo-Stacked-Brown-RGB-600px.png YC-Logo-Stacked-Brown-RGB-800px.png

#### © 2014 Yoga Campus

Design and concept by Mind Design

For support and queries, please do not hesitate to contact Mind Design

Mind Design Unit 33A, Regent Studios 8 Andrews Road London E8 4QN

+44 (0)20 7254 2114 minddesign.co.uk