

Mind Design olive+squash brand guidelines

Contents

Introduction		4 Typography		2 Packaging	
Our Mission	003	4.1 Typefaces	044	2.1 Salad Bowl	09!
Our Story	004	4.2 Replacement Typefaces	045	2.2 Soup Pots	09'
Our Core Elements	005	4.3 Title	046	2.3 Cups	104
		4.4 Upper- and Lower Case	047	2.4 Juice Label	106
Basics		4.5 Body Copy and Subtitle	048	2.5 Sticker	108
1 Logo		4.6 Brand Name used in Text	049	2.6 Cutlery and Napkin	110
1.1 Logo	008	4.7 Address	051	2.7 Grease Proof Paper	111
1.2 Logo Composition	009			2.8 Paper Bag	112
1.3 Logo Freezone	010	5 Brand Elements			
1.4 Logo with Strapline	011	5.1 Pictograms	053	3 Signage and Interior Elements	
1.5 Monogram	012	5.2 Location Map	059	3.1 Facade	115
1.6 Monogram Composition	013	5.3 Pattern	061	3.2 Projecting Sign	116
1.7 Monogram Freezone	014	5.4 Photography	063	3.3 Awning	117
1.8 Monogram small	015			3.4 Shop Barrier	118
		Applications		3.5 A-Board	119
2 System		1 Print		3.6 Hoarding	122
2.1 System Overview	017	1.1 Stationery	069	3.7 Interior Menu Display	123
2.2 Frames	018	1.2 Shop Card	074	3.8 Wayfinding	128
2.3 Plus Icon Placement	020	1.3 Loyalty Card and Stamp	075	3.9 Allergy Legend Sign	129
2.4 System	022	1.4 Seed Bag	077	3.10 Litter Sign	130
2.5 Logo and Text Box	026	1.5 Customer Feedback Card	078	3.11 Bathroom Signs	131
2.6 Logo and Text Box Margin	028	1.6 Suggestion Card	079	3.12 Opening Hours	132
2.7 Logo and Pictogram	030	1.7 Name Label	080	3.13 Window Menu	133
2.8 Usage Pictogram Margin	031	1.8 Take-Away Menu	082	3.14 Labelling System	134
2.9 Text Box without Logo	032	1.9 Catering Menu	087	3.15 Tabel Card	145
2.10 Image within System	034	1.10 Nutritonal Info	088	3.16 Holder	147
2.11 Box and Image Size	035	1.11 Work Wear	089		
		1.12 Promotional Material	092	4 Digital	
3 Colours				4.1 Website	153
3.1 Primary Colours	037			4.2 Newsletter	158
3.2 Secondary Colour Palette and Tints	038			4.3 Email Signature	159
3.3 Recommended Colour Codes	039			4.4 Social Media Assets	160
3.4 Colour in System	040			4.5 Animated Logo	162
				Appendix	
				File Names	164
				Credits and Support	173

Our Mission

Fresh, responsibly grown and locally sourced produce is the foundation of the olive+squash concept. As both consumers and producers of our food, we believe that knowing how our food is grown—and where it comes from—is just as important as what we do once it arrives to our doorstep. For this reason we will be working with Farmdrop to source all of our local ingredients, so that our customers can trace the provenance down to the farm of origin.

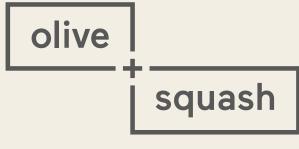
We are in the business of serving the freshest, most delicious ingredients we can get our hands on at an affordable price. Everything at olive+squash is mixed on the spot: we serve you exactly what you want, the way you want it, when you walk into our store or order online. Whether this means choosing from our favourite salad or soup recipes, or creating your own, that is up to you!

Our Story

At olive+squash we believe that how our food is sourced is just as important as what we do when it arrives to our kitchen, so we spend a lot of our day tracking down the best local produce. To keep our offering as fresh and local as possible, our menu changes depending on what is available from nearby farms. However, the English weather does not always cooperate... so check out our menu boards in store to know exactly which ingredients arrived straight from local farms in the morning.

With ingredients that taste as good as ours, you really can't go wrong, so why don't you try creating a custom salad, wrap or soup exactly how you want it? If you need a little inspiration, we've got you covered with a seasonal menu of o+s creations, crafted by our partner chefs and nutritionists.

Our Core Elements



Logotype

Monogram



maax regular maax medium MAAX ROUNDED

basil olive squash almonds rice

















Colour palette

Typefaces

System

Pictograms

Usage

Our core elements make our brand instantly recognisable. They create the basis for the visual identity.

BASICS

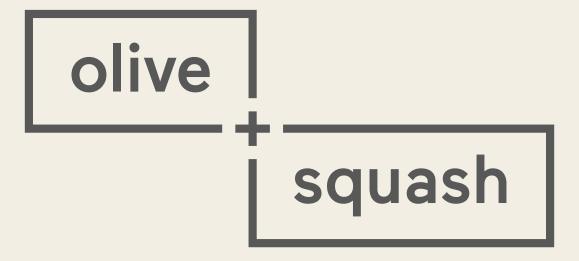






1 LOGO

1.1 Logo



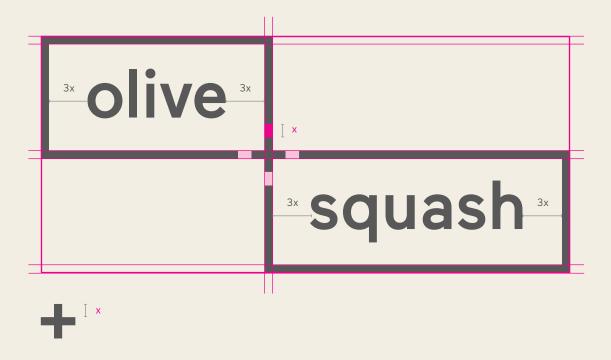
Usage

This is the primary Logo. It should be used on all occassions exceptat sizes below 40mm in width or in cases where detail may be lost in reproduction, e.g. engraving.

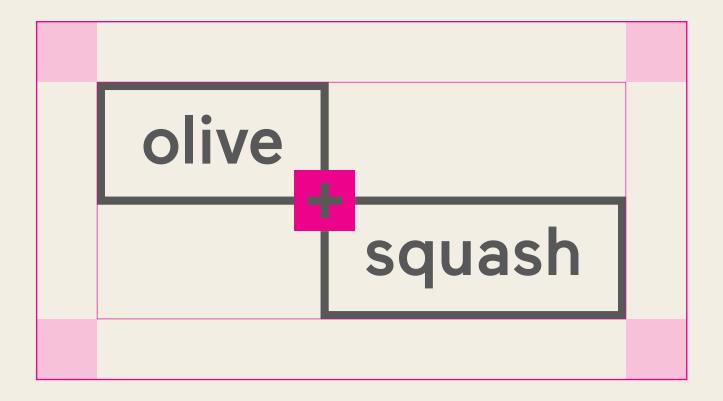
Artwork File path

- > 01_Final Artwork
- > 00_Assets
- > 00_Logo

1.2 Logo Composition

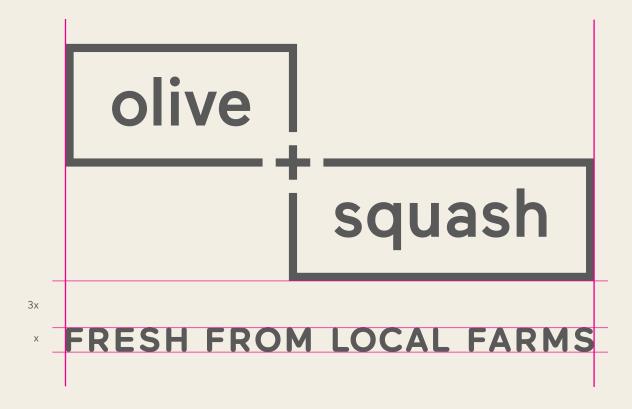


1.3 Logo Freezone



Mind Design

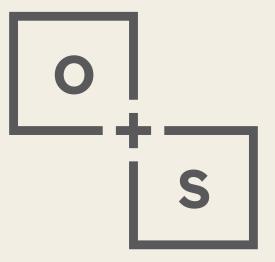
1.4 Logo with Strapline



- > 01_Final Artwork
- > 00_Assets
- > 00_Logo

Mind Design

1.5 Monogram



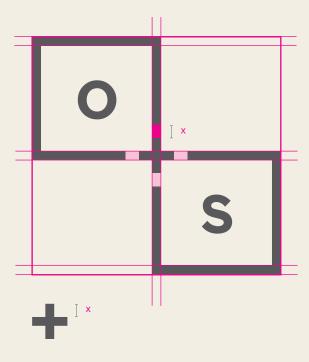
Usage

A monogram logo has also been designed for use in various circumstances such as small, square formats, e.g. social media profile pictures.

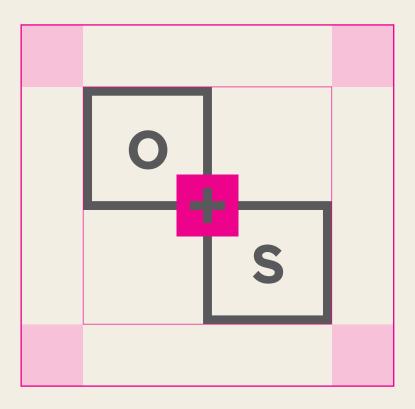
Artwork File path

- > 01_Final Artwork
- > 00_Assets
- > 00_Logo

1.6 Monogram Composition



1.7 Monogram Freezone



1.8 Monogram small





10mm

Usage

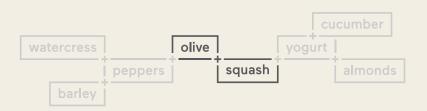
For the use in small sizes a special monogram has been designed. This monogram should always be used in when the total width is below 25mm. The monogram should not be used in sizes smaller than 10mm total width.

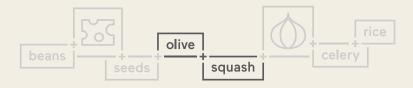
Artwork File path

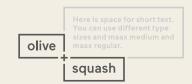
- > 01_Final Artwork
- > 00_Assets
- > 00_Logo

2 SYSTEM

2.1 System Overview









Here is space for a longer headline.

You can write more text in a larger box, if you wish to write a lot of contet you can enlarge the box as much as needed Natur ab in comina corit, quo consect atendae volorem repedis sequis susam quundiandit inimus dit min poribea con que preheniet unt volorrum res utate in



Option 1

- logo+ingredients
- logo+ingredients+illustrations

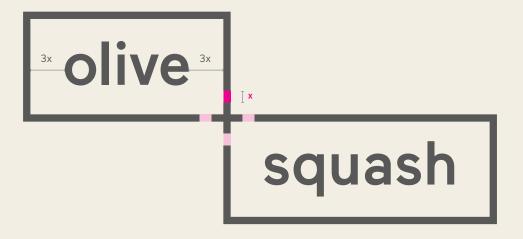
Option 2

- logo+one call out box
- logo+one call out box+more boxes

Option 3

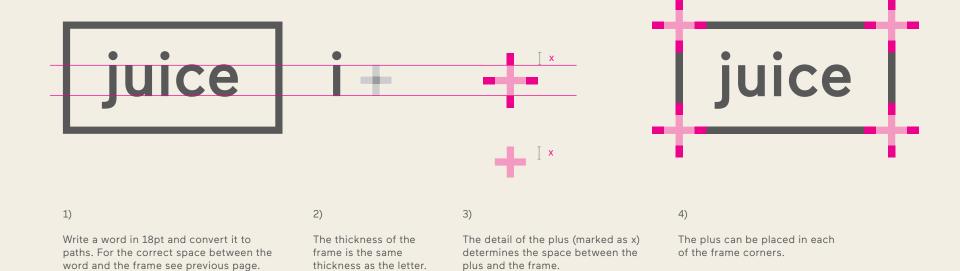
- boxes without logo

2.2 Frames





2.2 Frames

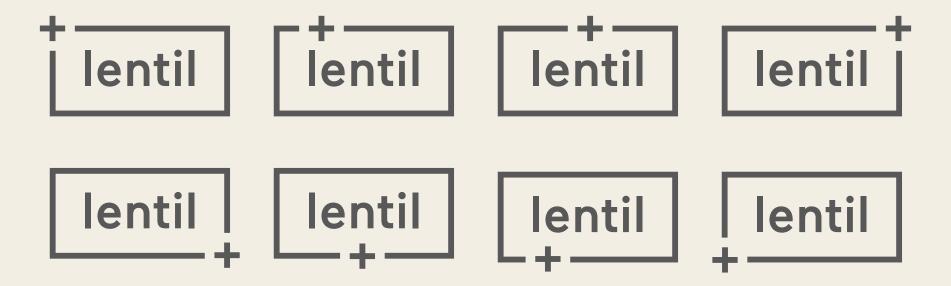


Usage

In order to achieve a consistent visual language each new ingredient word needs to be build carefully.

olive+squash brand guidelines

2.3 Plus Icon Placement



Usage

The plus icon can be placed on each side of the frame or in distinct positions within the frame.

2.3 Plus Icon Placement

Here you can write text as Epudi officae corat ut aute sequat adis aut arum quatiorendam ipsamus, quam aut voluptus non pe d maiorer estius endiam ditatur acesti re cullam ca tur? Lenimus id ute solo volorehenem re imoloribu sda porrum.

Here you can write text as Epudi officae corat ut aute sequat adis aut arum quatiorendam ipsamus, quam aut voluptus non pe d maiorer estius endiam ditatur acesti re cullam ca tur? Lenimus id ute solo volorehenem re imoloribu sda porrum.

Here you can write text as Epudi officae corat ut aute sequat adis aut arum quatiorendam ipsamus, quam aut voluptus non pe d maiorer estius endiam ditatur acesti re cullam ca tur? Lenimus id ute solo volorehenem re imoloribu sda porrum.

Here you can write text as Epudi officae corat ut aute sequat adis aut arum quatiorendam ipsamus, quam aut voluptus non pe d maiorer estius endiam ditatur acesti re cullam ca tur? Lenimus id ute solo volorehenem re imoloribu sda porrum.

Here you can write text as Epudi officae corat ut aute sequat adis aut arum quatiorendam ipsamus, quam aut voluptus non pe d maiorer estius endiam ditatur acesti re cullam ca tur? Lenimus id ute solo volorehenem re imoloribu sda porrum.

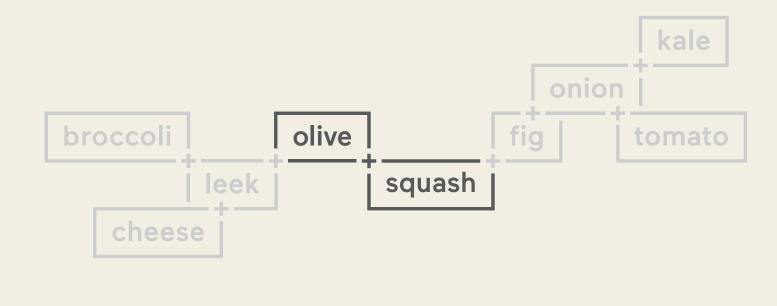
Here you can write text as Epudi officae corat ut aute sequat adis aut arum quatiorendam ipsamus, quam aut voluptus non pe d maiorer estius endiam ditatur acesti re cullam ca tur? Lenimus id ute solo volorehenem re imoloribu sda porrum.

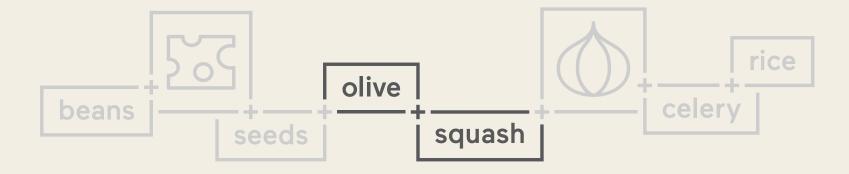
Here you can write text as Epudi officae corat ut aute sequat adis aut arum quatiorendam ipsamus, quam aut voluptus non pe d maiorer estius endiam ditatur acesti re cullam ca tur? Lenimus id ute solo volorehenem re imoloribu sda porrum.

Here you can write text as Epudi officae corat ut aute sequat adis aut arum quatiorendam ipsamus, quam aut voluptus non pe d maiorer estius endiam ditatur acesti re cullam ca tur? Lenimus id ute solo volorehenem re imoloribu sda porrum.

Usage

Placement of plus icon in text box.





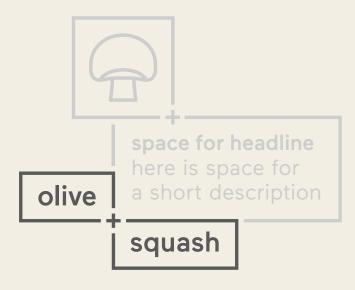




2.5 Logo and Text Box

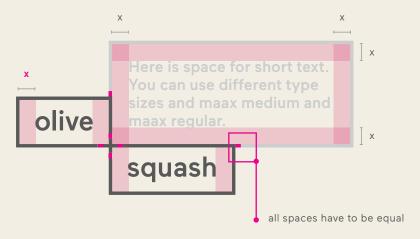


2.5 Logo and Text Box



Mind Design

2.6 Logo and Text Box Margin

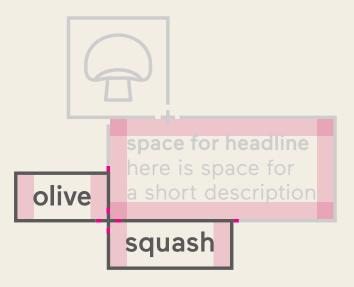


Usage

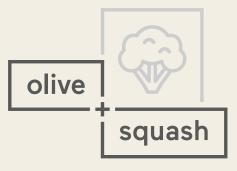
The space between text and frame is equal to the logo proportions.

All text is always centered in height within a frame. The frame dimensions follow the amount of text.

2.6 Logo and Text Box Margin

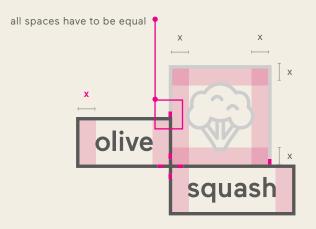


2.7 Logo and Pictogram



Mind Design olive+squash brand guidelines

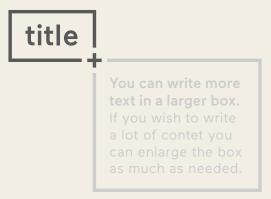
2.8 Logo and Pictogram Margin



Usage

Space between text and frame is equal to logo proportions and the pictogram is always centered.

2.9 Text Box without Logo






text in a larger box.


If you wish to write a lot of contet you can enlarge the box as much as needed.

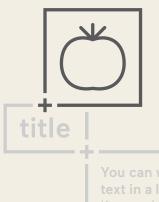


You can write more text in a larger box. If you wish to write a lot of contet you can enlarge the box as much as needed.

2.9 Text Box without Logo






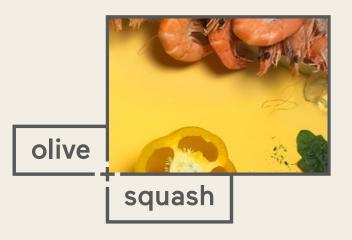


You can write more text in a larger box. If you wish to write a lot of content you can enlarge the box as much as needed.

2.10 Image within System







2.11 Box and Image Size





3 COLOURS

3.1 Primary Colours

Pantone: 447 U White
CMYK: 0, 0, 0, 80
RGB: 88, 88, 88
Hex: #585858

Logo colour

Pantone: 7527 U CMYK: 4, 4, 9, 0 RGB: 242, 238, 228 Hex: #fafafa

> Tint 60%

> Tint 30%

Standard background colours

White

3.2 Secondary Colour Palette and Tints

Pantone: 3278 U	Pantone: 3248 U	Pantone: 2607 U	Pantone: 165 U	Pantone: 121 U
CMYK: 82, 16, 60, 0	CMYK: 54, 0, 35, 0	CMYK: 56, 75, 12, 0	CMYK: 0, 68, 73, 0	CMYK: 0, 20, 68, 0
RGB: 0, 135, 120	RGB: 105, 191, 172	RGB: 114, 88, 140	RGB: 237, 114, 72	RGB: 255, 206, 100
Hex: #009c82	Hex: #6aceb9	Hex: #7a5896	Hex: #ff7548	Hex: #ffcc52
Tint		Tint	Tint	Tint
60%		60%	60%	60%
Tint		Tint	Tint	Tint
30%		30%	30%	30%

Colour for ingredients and background colour

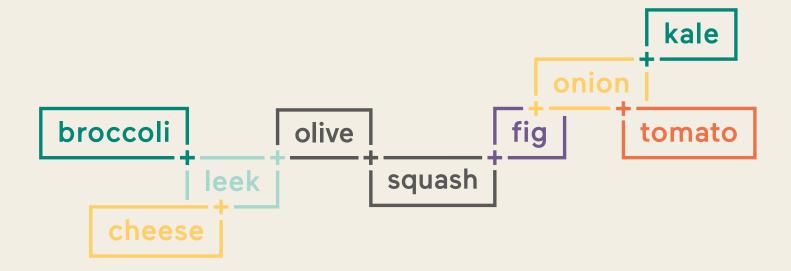
Usage

Colours are a very important part of the olive+squash identity. Great care must be taken in reproducing those in different printing modes and on different surfaces.

3.3 Recommended Colour Codes

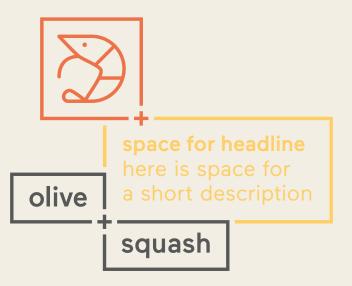
kale onion ginger cauliflower carrots broccoli chilli ice banana grape salads beetroot tomato water fig spinach lentil tea aubergine capsicum radish mushroom asparagus

3.4 Colour in System



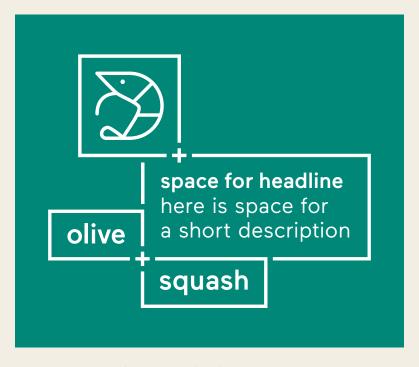
Mind Design

3.4 Colour in System



Usage

3.4 Colour in System



on a background colour its always used in white only

Usage

White boxes should be used on coloured background.

4 TYPOGRAPHY

4.1 Typefaces

ABCDEFGHIJKLMNOPQRSTUVWXYZ abcdefghijklmnopqrstuvwxyz 01234567890

Maax Rounded Bold

ABCDEFGHIJKLMNOPQRSTUVWXYZ abcdefghijklmnopqrstuvwxyz 01234567890

Maax Medium

ABCDEFGHIJKLMNOPQRSTUVWXYZ abcdefghijklmnopqrstuvwxyz 01234567890

Maax Regular

Usage

The authorised font to be used in all forms of communications is Maax. Maax Rounded Bold uppercase should be used for titles and signage. Maax Regular and Medium used for copy text and titles.

olive+squash brand guidelines

4.2 Replacement Typefaces

ABCDEFGHIJKLMNOPQRSTUVWXYZ abcdefghijklmnopqrstuvwxyz 01234567890

Arial Bold

ABCDEFGHIJKLMNOPQRSTUVWXYZ abcdefghijklmnopqrstuvwxyz 01234567890

Arial Regular

Usage

If Maax is not available Arial may be used as replacement font.

4.3 Title

TITLE

You can write more text in a larger box. If you wish to write a lot of contet you can enlarge the box as much as needed.



You can write more text in a larger box. If you wish to write a lot of contet you can enlarge the box as much as needed.

Usage

There are two versions how to use a title

- Maax Rounded Bold in upper case set outside the system
- Maax Medium in lowercase set inside the system.

4.4 Upper- and Lower Case

TITLE

title non-sentence

Maax Rounded Bold is always used in upper case

Maax Medium in lowercase for titles and non-sentences

Usage

Depending on the typeface and hierarchy lower- or upper case should be used.

4.5 Body Copy and Subtitle

This is a sample text set in Maax Regular 8pt on 10pt leading. This is a sample text set in Maax Regular 8pt on 10pt leading. This is a sample text set in Maax Regular 8pt on 10pt leading. This is a sample text set in Maax Regular 8pt on 10pt leading. This is a sample text set in Maax Regular 8pt on 10pt leading. This is a sample text set in Maax Regular 8pt on 10pt leading. This is a sample text set in Maax Regular 8pt on 10pt leading.

Maax Regular 8pt on 10pt leading

This is a sample text set in Maax Regular 10pt on 12pt leading. This is a sample text set in Maax Regular 10pt on 12pt leading. This is a sample text set in Maax Regular 10pt on 12pt leading. This is a sample text set in Maax Regular 10pt on 12pt leading.

Maax Regular 10pt on 12pt leading This is a sample text set in Maax Medium 8pt on 10pt leading. This is a sample text set in Maax Medium 8pt on 10pt leading. This is a sample. text set in Maax Medium 8pt on 10pt leading. This is a sample text set in Maax Medium 8pt on 10pt leading. This is a sample text set in Maax Medium 8pt on 10pt leading. This is a sample text set in Maax Medium 8pt on 10pt leading. This is a sample text set in Maax Medium 8pt on 10pt leading.

Maax Medium 8pt on 10pt leading

This is a sample text set in Maax Medium 10pt on 12pt leading. This is a sample text set in Maax Medium 10pt on 12pt leading. This is a sample text set in Maax Medium 10pt on 12pt leading. This is a sample text set in Maax Medium 10pt on 12pt leading.

Maax Medium 10pt on 12pt leading This is a sample text set in Maax Medium 8.2pt on 10pt leading. This is a sample text set in Maax Medium 8.2pt on 10pt leading. This is a sample. text set in Maax Regular 8pt on 10pt leading. This is a sample text set in Maax Regular 8pt on 10pt leading. This is a sample text set in Maax Regular 8pt on 10pt leading. This is a sample text set in Maax Regular 8pt on 10pt leading. This is a sample text set in Maax Regular 8pt on 10pt leading.

Maax Regular Maax Medium
8pt on 10pt leading 8.2pt on 10pt leading

This is a sample text set in Maax Regular 10.2pt on 12pt leading. This is a sample text set in Maax Regular 10.2pt on 12pt leading. This is a sample text set in Maax Regular 10pt on 12pt leading. This is a sample text set in Maax Regular 10pt on 12pt leading.

Maax Regular Maax Medium
10pt on 12pt leading 10.2pt on 12pt leading

Fontsize

Text should be set in standard point sizes of 8, 9, 10, 12, 14, 18, 24, 36pt etc.
All text should be set ranged-left. Justified text should be avoided.

Leading

The leading depends on the length of the line. Longer lines need more leading than shorter ones. As a general rule 2pt additional leading should be used.

Highlighted Text

Subtitles or the first paragraph can be highlighted in Maax Medium. The fontsize of both type weights has to be visual the same. For this reason Maax Bold needs to be set in a larger font size 0.2pt additional.

4.6 Brand Name used in Text

the name olive + squash use in body text

no spacing between the two words "olive" and "squash", all lower case

Usage

Correct treatment of brand name in running text.

4.6 Brand Name used in Text

the acronym o+s use in body text

no spacing between the two letters "o" and "s", all lowercase

Usage

Correct treatment of brand acronym in running text.

4.7 Address

Olive & Squash Limited 283-288 High Holborn London WC1V 7HP +44 (0)747 007 5109 sofia@oliveandsquash.co.uk oliveandsquash.co.uk Registered in England No. 9699776

address with registration information

Olive & Squash Limited 283-288 High Holborn London WC1V 7HP

+44 (0)747 007 5109 sofia@oliveandsquash.co.uk oliveandsquash.co.uk

address with registration information

5 BRAND ELEMENTS

5.1 Pictograms – Ingredients



Mushroom



Carrot



Onion



Garlic



Leek



Spinach



Tomato



Broccoli



Cheese



Capsicum



Banana



Prawns



Apple

- > 01_Final Artwork
- > 00_Assets
- > 01_Pictograms

5.1 Pictograms – Menu



Create your own



Signature salads



Signature wraps



Drinks



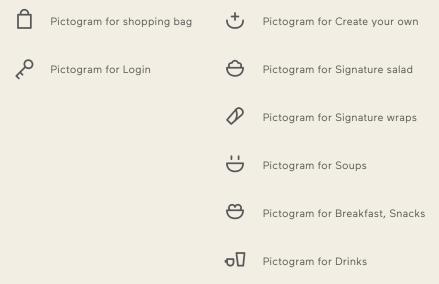
Breakfast, Snacks



Soups

- > 01_Final Artwork
- > 00_Assets
- > 01_Pictograms

5.1 Pictograms – Website small



- > 01_Final Artwork
- > 00_Assets
- > 01_Pictograms

Mind Design

5.1 Pictograms – Food Allergy



gluten-free

Pictogram for gluten-free products



lactose free

Pictogram for lactose free products



vegetarian

Pictogram for vegetarian products

- > 01_Final Artwork
- > 00_Assets
- > 01_Pictograms

57

5.1 Pictograms – Water Bottle



Pictogram for still water



Pictogram for sparkling water

- > 01_Final Artwork
- > 00_Assets
- > 01_Pictograms

Mind Design

5.1 Pictograms – Signage



Pictogram for disable access



Pictogram for bathroom



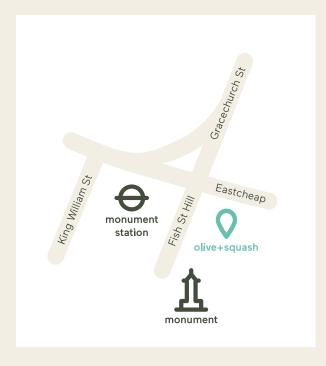
Pictogram for free Wifi



Litter

- > 01_Final Artwork
- > 00_Assets
- > 01_Pictograms

5.2 Location Map

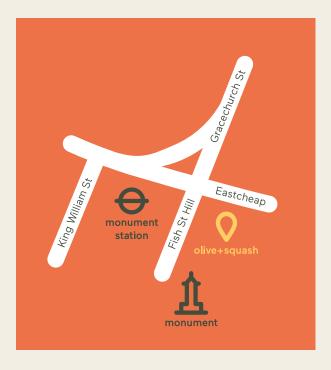


map on white background

Usage


Location maps should be designed for each shop. They should be simple but as clear as possible. The location of the shop is indicated by the written brand name olive+squash.

5.2 Location Map



map on dark background

5.3 Pattern - Negativ




Usage

The o+s pattern can be used as textures on items of packaging, labels or shop elements such as decals. They can be white or coloured in one of the seconardy colours.

- > 01_Final Artwork
- > 00_Assets
- > 02_OS pattern

5.3 Pattern - Positiv



- > 01_Final Artwork
- > 00_Assets
- > 02 OS pattern

Mind Design

5.4 Photography – Ingredient Group












Usage

Ingredients can be photographed in an geometric arragement on a bright background.

Photographer Alex Paganelli alex@deadhungry.co

- > 01_Final Artwork
- > 00_Assets
- > 03_Imagery

5.4 Photography – Story



Usage

It is important that the product photography used is always consistent and follows clear stylistic consideration. All photography must be done professionally.

Photographer Alex Paganelli alex@deadhungry.co

- > 01_Final Artwork
- > 00_Assets
- > 03_Imagery

Mind Design

5.4 Photography – Salad and Wrap



Usage


Mainly salad and wrap images are displayed on the menu in-store and online.

Photographer Alex Paganelli alex@deadhungry.co

- > 01_Final Artwork
- > 00_Assets
- > 03_Imagery

Mind Design

5.4 Photography – Ingredients



Usage

Ingredients images are displayed on our menu in-store and online. Sometimes they can be used as background images.

Photographer Alex Paganelli alex@deadhungry.co

- > 01_Final Artwork
- > 00_Assets
- > 03_Imagery

APPLICATIONS

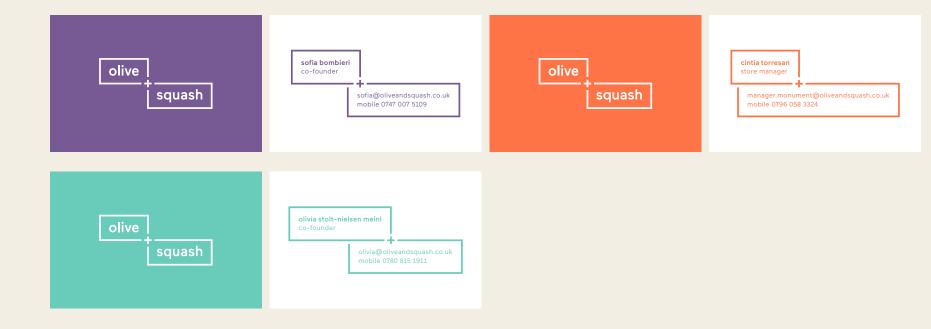




68

1 PRINT

1.1 Stationery - Business Card



Production Spec

Format: 85mm x 55mm Print: 1 Spot colour

Material: Cyclus Offset 300gsm

Finishing: Duplex

Supplier
Oldacres
Richard Brown
services@oldacres.co.uk

Artwork File path > 01_Final Artwork

> 01_Final Artwork
> 01_Print Applications

StatusProduced

1.1 Stationery – Letterhead Template



Production Spec

Format: 210mm × 297mm

Template

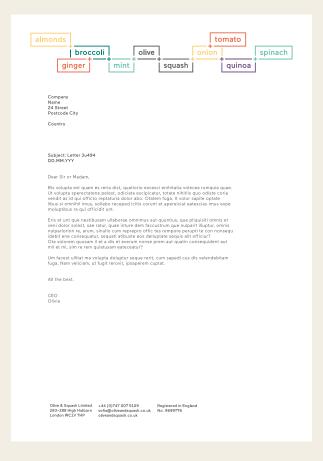
Template File path

> 02_Templates

> 00_Letterhead

StatusDesigned

1.1 Stationery – Letterhead Template 1



Production Spec

Format: $210 \text{mm} \times 297 \text{mm}$

Template

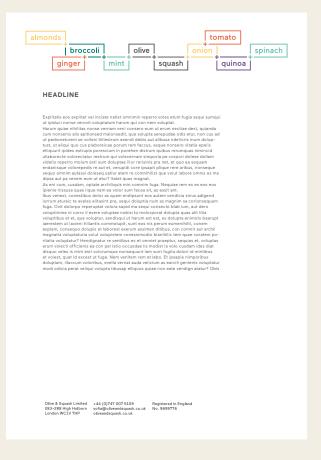
Template File path

> 02_Templates

> 00_Letterhead

StatusDesigned

1.1 Stationery – Letterhead Template 2



Production Spec

Format: 210mm × 297mm

Template

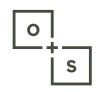
Template File path


> 02_Templates

> 00_Letterhead

StatusDesigned

1.1 Stationery - Comp Slip





Production Spec

Format: 210mm x 99mm Print: 2 Spot colours

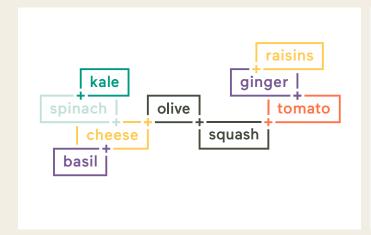
Material: Cyclus Offset 300gsm

Supplier Oldacres Richard Brown services@oldacres.co.uk Artwork File path
> 01_Final Artwork
> 01_Print Applications

olive+squash brand guidelines

74

1.2 Shop Card





Production Spec

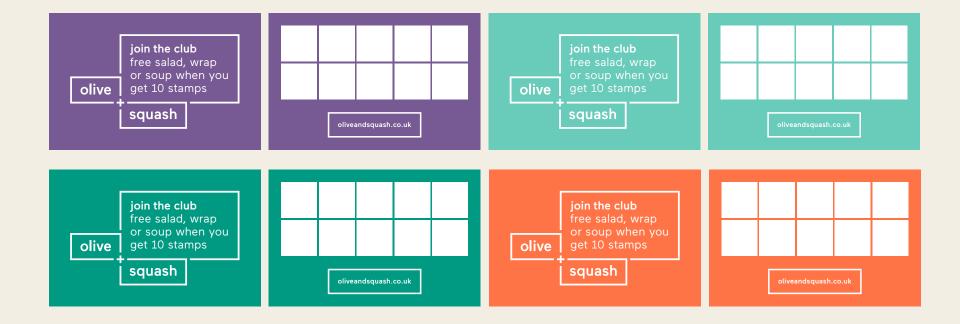
Format: 85mm x 55mm Print: 5 Spot colours

Material: Cyclus Offset 300gsm

Supplier
Oldacres
Richard Brown
services@oldacres.co.uk

Artwork File path
> 01_Final Artwork
> 01_Print Applications

1.3 Loyalty Card

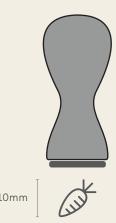


Format: 85mm x 55mm Print: 1 Spot colour

Material: Cyclus Offset 300gsm

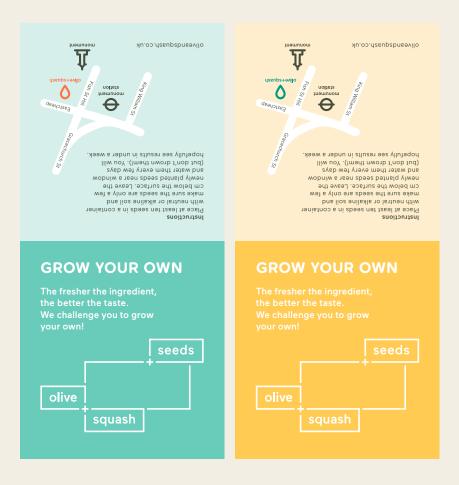
Supplier Oldacres Richard Brown services@oldacres.co.uk

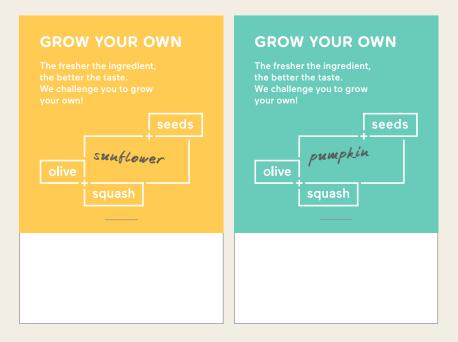
1.3 Loyalty Stamp



Format: 10mm × 10mm Material: MaxStamp C12 Self Inking stamp

1.4 Seed Bag





77

Production Spec

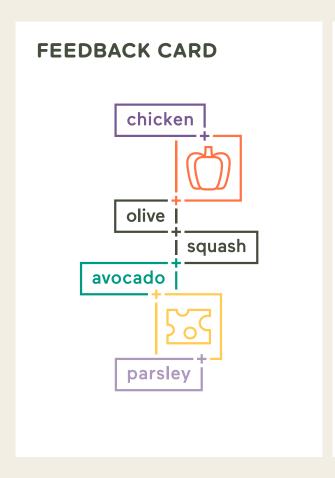
Format: 75mm x 160mm Print: 3 Spot colours


Material: Cyclus Offset 300gsm Finishing: Fold to 75mm x 80mm Supplier

Oldacres Richard Brown services@oldacres.co.uk Artwork File path > 01_Final Artwork

> 01_Print Applications

1.5 Customer Feedback Card





Production Spec

Format: 74mm x 105mm Print: 5 Spot colours

Material: Cyclus Offset 300gsm

Supplier Oldacres

Richard Brown services@oldacres.co.uk

Artwork File path

> 01_Final Artwork

> 01_Print Applications

1.6 Suggestion Card



Production Spec

Format: 74mm x 105mm Print: 4 Spot colours

Material: Cyclus Offset 300gsm


Supplier

Oldacres Richard Brown services@oldacres.co.uk

Artwork File path

> 01_Final Artwork > 01_Print Applications

1.7 Name Label



Production Spec

Format: 90mm x 54mm Print: CMYK Offset

Material: Cyclus Offset 140gsm

Supplier Oldacres

Oldacres
Richard Brown
services@oldacres.co.uk

Artwork File path

> 01_Final Artwork > 01_Print Applications

1.7 Name Label



1.8 Take-Away Menu - Structure



Title

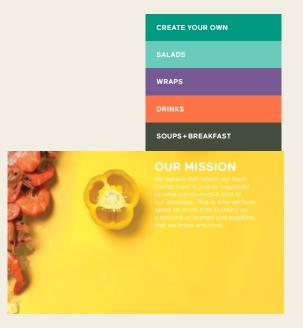
Space for explanatory text if needed

Menu in box

1.8 Take-Away Menu - Components









1.8 Take-Away Menu - Sleeve




Production Spec

Format: 230mm x 195mm Print: CMYK Offset

Material: Cyclus Offset 80gsm Finishing: Fold to 115mm x 97.5mm Supplier
Oldacres
Richard Brown
services@oldacres.co.uk

Artwork File path
> 01_Final Artwork
> 01_Print Applications

1.8 Take-Away Menu - Cards



Front Back
Size: 95mm x 210mm



Front Back

Size: 95mm x 191mm



Front Back

Size: 95mm x 172mm

Production Spec

Format: see image Print: 1 Spot colour per card Material: Cyclus Offset 300gsm Supplier Oldacres Richard Brown services@oldacres.co.uk


Artwork File path > 01_Final Artwork

> 01_Print Applications

1.8 Take-Away Menu - Cards



Size: 95mm x 153mm



Front Back

Size: 95mm x 134mm

Production Spec

Format: see image Print: 1 Spot colour per card Material: Cyclus Offset 300gsm Supplier Oldacres Richard Brown services@oldacres.co.uk Artwork File path
> 01_Final Artwork
> 01_Print Applications

CHOOSE IT

1.9 Catering Menu



DRINK IT

SOUP AND BREAK IT

SOUP AND BREAK IT

SOUPS places got otherwingstands as the place of the property of the place got otherwingstands as the place the place got

Production Spec

Format: 495mm x 210mm Print: CMYK Offset

Material: Cyclus Offset 140gsm Finishing: Fold to 99mm x 210mm Supplier

Oldacres Richard Brown services@oldacres.co.uk **Status**Not Produced

Folding line

olive+squash brand guidelines

1.10 Nutritional Info



Production Spec

Format: 210mm x 297mm Print: digital printed

Material: Cyclus Offset 140gsm

StatusNot Produced

1.11 Workwear





Production Spec

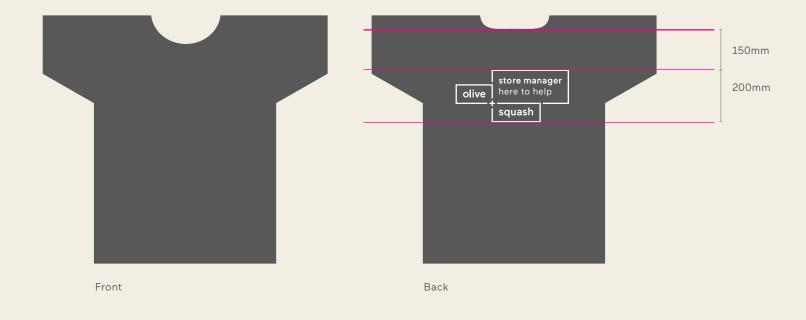
Apron: Premier Colours Bib Apron Pocket

Product Code: PR154
Print: Embroidery

Cap: Beechfield Ultimate 5 Product Code: BC015 Supplier

workwearexpress.com

1.11 Workwear



Dark grey T-Shirt for store manager

Production Spec

Fruit Of The Loom Screen Stars Original

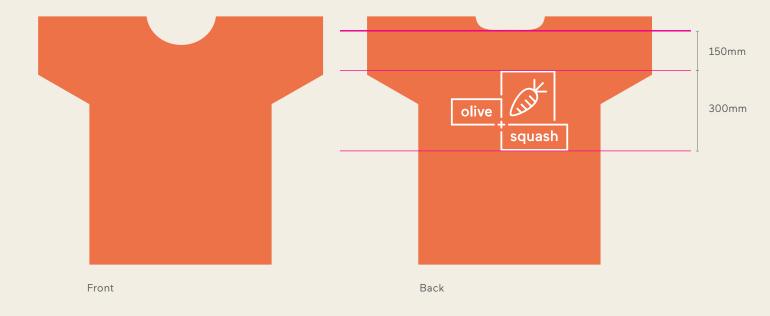
Product Code: SS048 Printing: Silk Screen

Supplier

workwearexpress.com

Status Not Produced 90

1.11 Workwear





T-shirts can be produced in the secondary brand colours and in tints



























Pictograms are exchangeable

Production Spec

Fruit Of The Loom Screen Stars Original

Product Code: SS048 Printing: Silk Screen

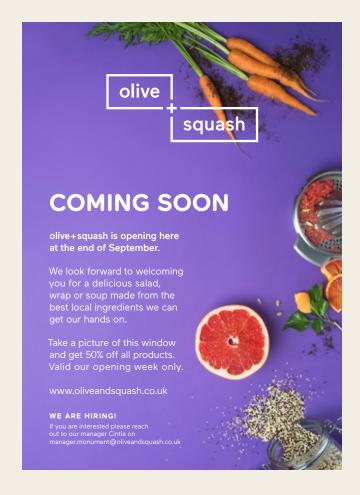
Supplier

workwearexpress.com

Status

Not Produced

1.12 Promotional Material - Poster





Production Spec
Format: DINA1
Print: Digital printed

Supplier
Castleton Signs
Alan Merryweather
alanm@castletonsigns.co.uk

Artwork File path
> 01_Final Artwork
> 02_Print Applications

1.12 Promotional Material – Flyer













Production Spec

Format: 120mm x 120mm Print: Offset CMYK

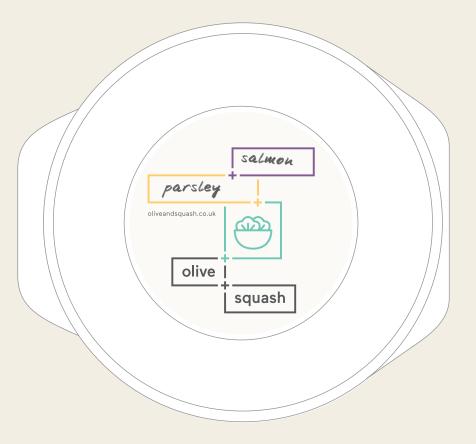
Material: Cyclus Offset 300gsm

Supplier
Oldacres
Richard Brown
services@oldacres.co.uk

Artwork File path
> 01_Final Artwork
> 02_Print Applications

2 PACKAGING

2.1 Salad Bowl



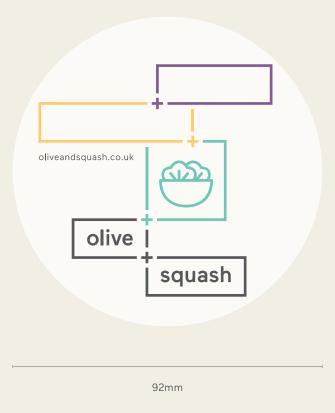
Production Spec

Size: 1000 CC

Supplier
Cater 4 you
Kate Grove
kate@cater4you.co.uk

StatusDelivered

2.1 Salad Bowl - Sticker



Production Spec

Format: 92mm Print: CMYK

Material: Textur paper 320

Supplier fastlabels.co.uk

Artwork File path
> 01_Final Artwork
> 02_Packaging

2.2 Soup Pots



12oz use for porridge



16oz use for soup



26oz use for chunky soups

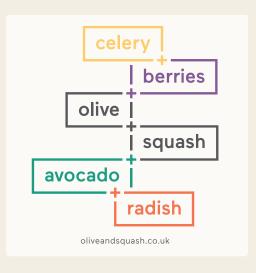
2.2 Soup Pots - Stickers



62mm x 62mm



70mm x 70mm

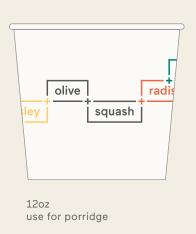


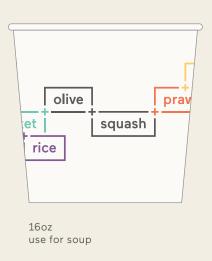
78mm x 78mm

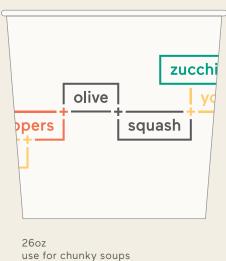
Format: see image Print: CMYK

Material: Textur paper 320

2.2 Soup Pots - Printed







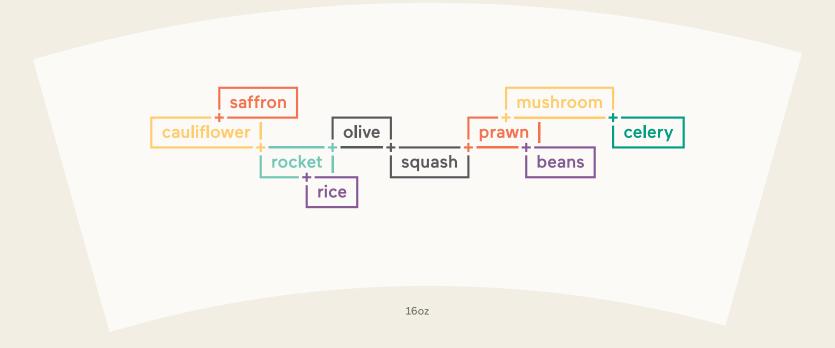
Production Spec

Format: see image Print: CMYK Finishing: Matt Supplier Enviropack Sales sales@enviropack.org.uk

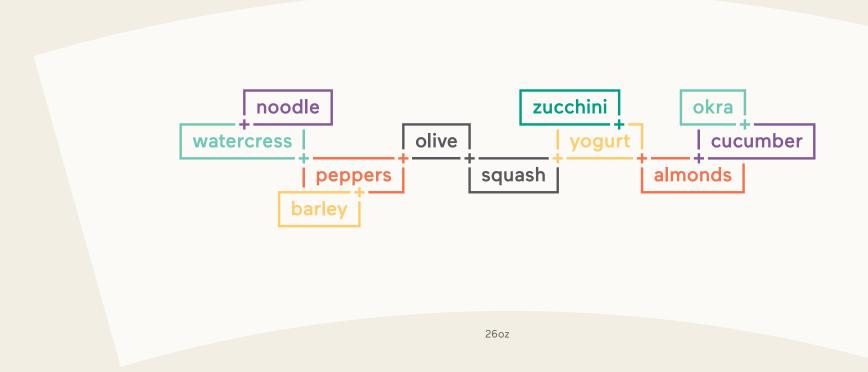
2.2 Soup Pots - Printed



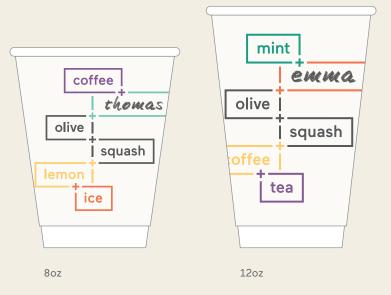
2.2 Soup Pots - Printed



2.2 Soup Pots - Printed



2.3 Cups



Production Spec

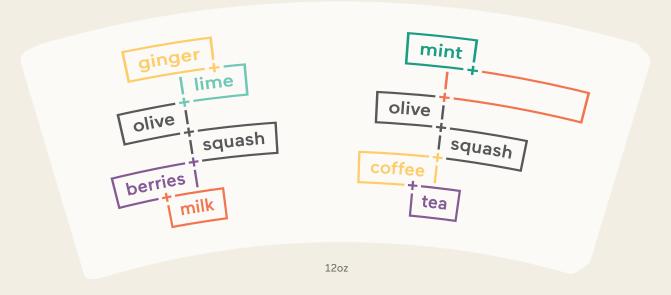
Format: 8/12oz double-walled

Print: CMYK Finishing: Matt Supplier Vaiopak Matt Standen matt.standen@vaiopak.co.uk Artwork File path
> 01_Final Artwork
> 02_Packaging

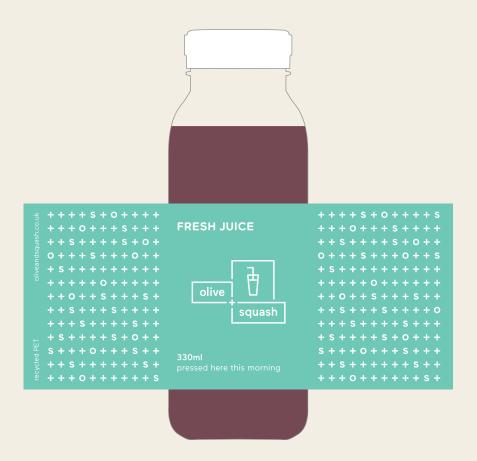
2.3 Cups

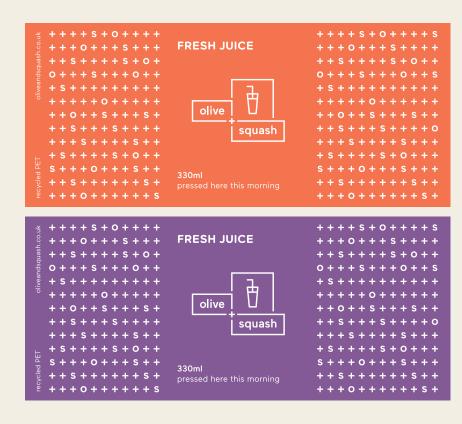


2.3 Cups



2.4 Juice Label - General





Production Spec

Format: 185mm x 80mm Print: 1 Spot colour per card Material: Cyclus Offset 300gsm **Supplier** fastlabels.co.uk

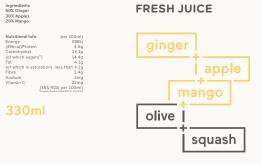
Artwork File path
> 01_Final Artwork
> 02_Packaging

2.4 Juice Label – Specific Juices









Fresh, responsibly grown and locally sourced produce is the foundation of the Olive+Squash concept.

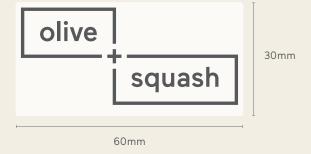
As both consumers and producers of our food, we believe that knowing how our food is grown — and where it comes from — is just as important as what we do once it arrives to our of origin.

www.olivesquash.co.uk

Keep me cold and use within two days

Here is space for text about ways to recycle this bottle and be good to our environment.

2.5 Sticker – General rectangle



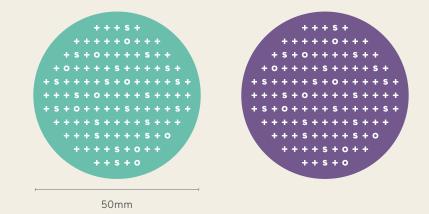
Production Spec


Format: 60mm × 30mm


Material: CMYK

Paper: Textured Paper 320

2.5 Sticker - General round







Production Spec

Format: 50mm x 50mm

Material: CMYK

Paper: Textured Paper 320

Supplier fastlabels.co.uk

Artwork File path
> 01_Final Artwork
> 02_Packaging


StatusNot Produced

2.6 Cutlery and Napkin



Mind Design

2.7 Grease Proof Paper

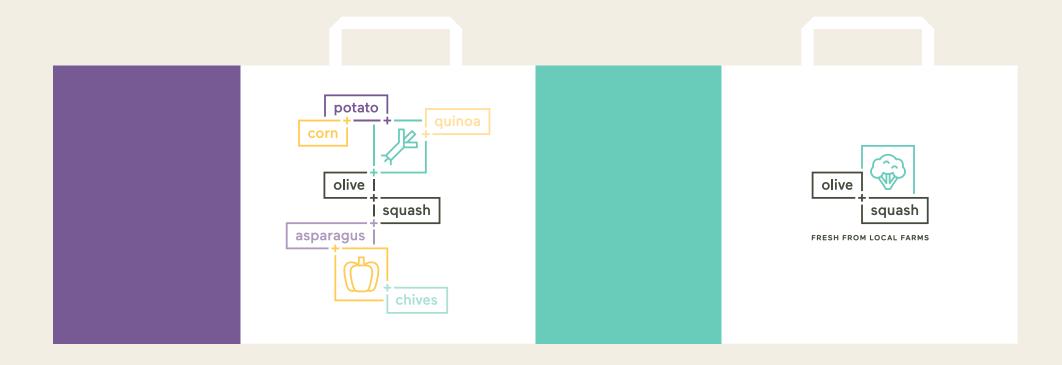


500mm

Production Spec

Format: 500mm x 335mm Print: 1 pantone colour Material: 38gsm White Supplier It's a wrap Sam Cullinane sam@jrpress.co.uk Artwork File path
> 01_Final Artwork
> 02_Packaging

2.8 Paper Bag large




Production Spec

Format: 260mm x 175mm x 245mm

Stock: White Kraft Print: 4 Spot colours Supplier Midpac gary@bagprinters.co.uk Artwork File path
> 01_Final Artwork
> 02_Packaging

Mind Design

2.8 Paper Bag small



Production Spec

Format: 180mm x 85mm x 230mm

Stock: White Kraft Print: 4 Spot colours Supplier Templecoombe Julia Dimmick

julia.dimick@templecoombe.co.uk

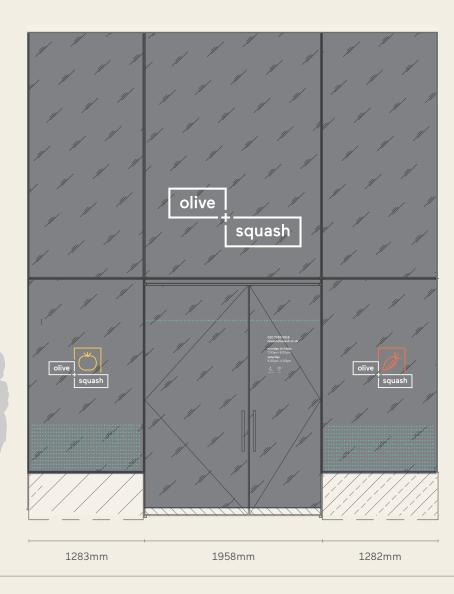
> 01_Final Artwork > 02_Packaging

Artwork File path

3 SIGNAGE AND INTERIOR

Mind Design

3.1 Facade



Production Spec

Main logo: white acrylic Illustrations: coloured vinyl matching brand Decal: digitally printed transparent film

Supplier Castleton Signs

Castleton Signs
Alan Merryweather
alanm@castletonsigns.co.uk

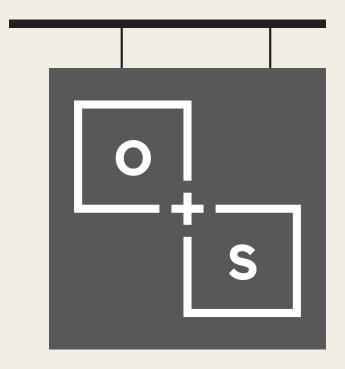
Artwork File path

> 01_Final Artwork > 03_Signage

Status

Produced

3.2 Projecting Sign



Production Spec

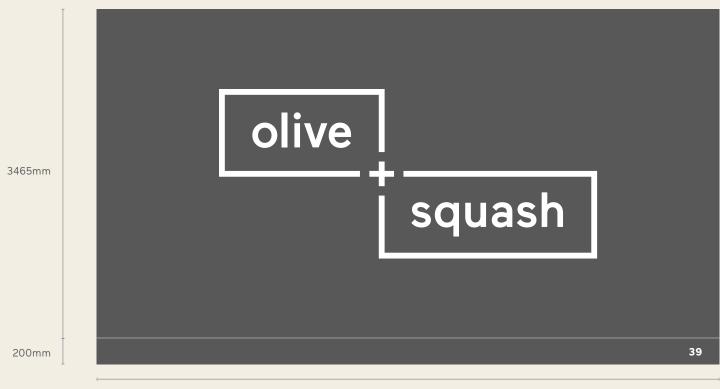
Format: 800mm × 800mm Material: laser-cut metal/acrylic

Supplier

Castleton Signs Alan Merryweather alanm@castletonsigns.co.uk Not produced

Mind Design

3.3 Awning



4875mm

Production Spec

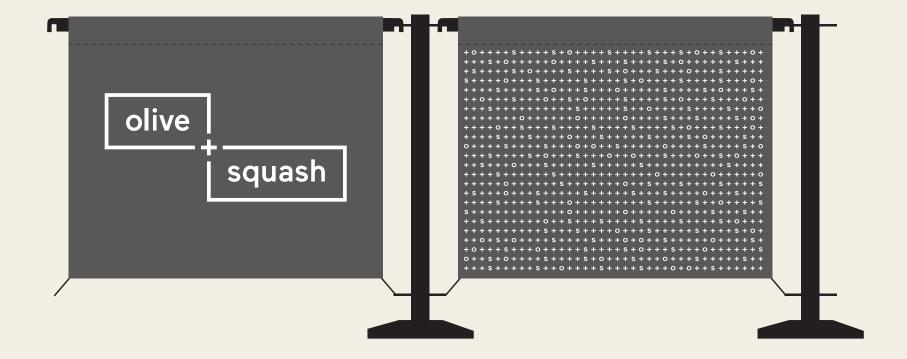
Format: see above Material: Dark Grey R-103 Fabric

Print: 1 colour

Supplier
Castleton Signs
Alan Merryweather
alanm@castletonsigns.co.uk

Status Not produced

3.4 Shop Barrier




Production Spec

Format: logo width = 1000mm Print: 1 colour

Supplier Castleton Signs Alan Merryweather alanm@castletonsigns.co.uk

Status Not produced Mind Design

3.5 A-Board



Production Spec

Format: logo width = 300mm Format: 850mm x 550mm

Material: Wooden A-boards black

Supplier bhma.co.uk Artwork File path
> 01_Final Artwork
> 03_Signage

3.5 A-Board

Information is simple and centred

Text written by hand

Titles in green chalk

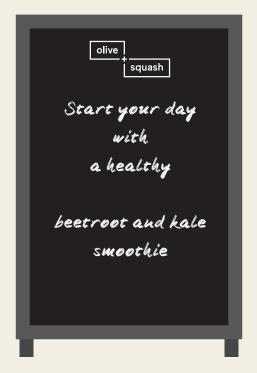
Text in white chalk



Usage

A-frame menu boards set up on sidewalks are useful to direct customers into the store. The information is to be modified according to the time of day.

3.5 A-Board









121

Usage

The board should show details about breakfast and lunch or specials as depicted above depending on time of day and type of pedestrian traffic.

3.6 Hoarding



Production Spec

Format: 3430mm x 2190mm

Production: dibond panel screw fixed

Supplier

Castleton Signs Alan Merryweather alanm@castletonsigns.co.uk Artwork File path > 01_Final Artwork

> 03_Signage

Status

Produced

3.7 Interior Menu Display

1700mm

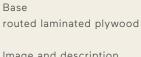


Image and description changeable digitally printed magnets



Usage

The Create Your Own menu board is clearly divided into five different steps. Through the use of magnetic stripes it is easy to change the menu content.

Supplier

CNC Projects sales@cncprojects.co.uk

Artwork File path

> 01_Final Artwork > 03_Signage

Status

Produced

3.7 Interior Menu Display

1348mm



Image and description changeable digitally printed magnets



Usage

The Signature salads and wraps are shown on as above. Printed magnetic plates mounted onto a routed picture frame.

Supplier CNC Projects sales@cncprojects.co.uk

Artwork File path > 01_Final Artwork > 03_Signage

StatusProduced

124

3.7 Interior Menu Display

668mm

Base routed laminated plywood

Image and description changeable digitally printed magnets

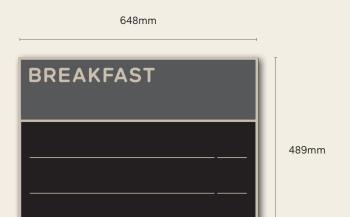


Usage


The Signature salads and wraps are shown on as above. Printed magnetic plates mounted onto a routed picture frame.

Supplier CNC Projects sales@cncprojects.co.uk Artwork File path
> 01_Final Artwork
> 03_Signage

3.7 Interior Menu Display







648mm

Production Spec

Format: diverse dimensions Material: laminated plywood Supplier
CNC Projects
Mike
sales@cncprojects.co.uk

Artwork File path
> 01_Final Artwork
> 03_Signage

520mm

3.7 Interior Menu Display

311mm

🤲 crispy bacon

35mm

310mm



popeye chicken cals 287 £5.90

spinach, paprika chilli chicken, potatoes, red onion, edamame, tarragon, vegetable crisp + smokey salad cream

310mm

minestrone £4.20

mixed vegetables, beans, herbs, olive oil

suggested topping: orzo+parsley

160mm

以 显 海

160mm

310mm

magnetic stripes for create your own

magnetic stripes for salad and wrap menu

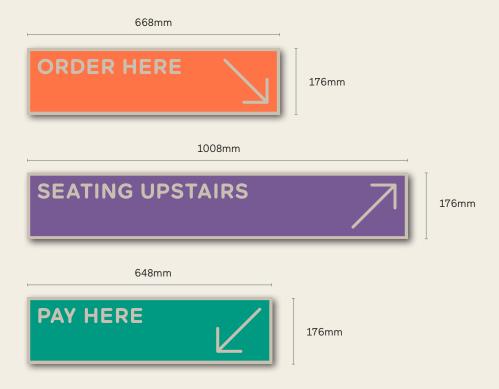
magnetic stripes for soup menu

Production Spec

Format: diverse dimensions Material: digitally printed magnets

Supplier Castleton Signs Alan Merryweather alanm@castletonsigns.co.uk Artwork File path > 01_Final Artwork > 03_Signage

3.8 Wayfinding



Production Spec

Format: diverse dimensions Material: laminated plywood Supplier CNC Projects sales@cncprojects.co.uk Artwork File path
> 01_Final Artwork
> 03_Signage

Mind Design

3.9 Allergy Legend Sign

198mm

ALLERGY LEGEND



gluten-free



lactose free



vegetarian

97mm

Format: 198mm × 97mm Print: white vinyl die-cut

130

3.9 Litter Sign





134mm

Format: 83mm × 134mm Print: white vinyl die-cut Supplier
Puck Studio
Dave
studio@puckstudio.co.uk

Artwork File path
> 01_Final Artwork
> 03_Signage

Mind Design

3.11 Bathroom Sign

200mm





80mm

Production Spec

Format: 200 × 80mm Material: dark grey vinyl Supplier
Puck Studio
Dave
studio@puckstudio.co.uk

Artwork File path
> 01_Final Artwork
> 03_Signage

3.12 Opening Hours

200mm

020 7283 5516 oliveandsquash.co.uk

monday to friday 7.00am-8.00pm saturday 9.00am-4.00pm

300mm



disabled access



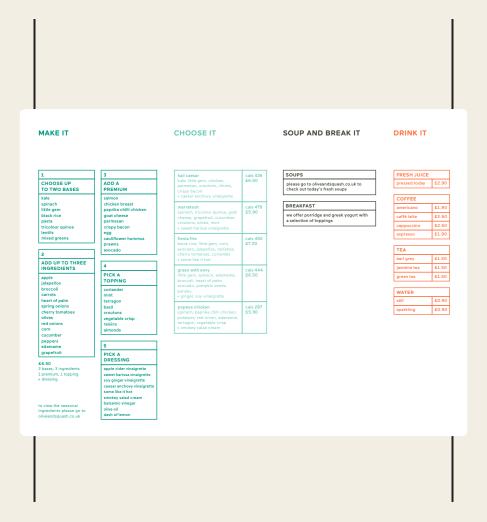
free wifi

Production Spec

Format: 200 × 300mm Material: dark grey vinyl Supplier
Puck Studio
Dave
studio@puckstudio.co.uk

Artwork File path
> 01_Final Artwork
> 03_Signage

3.13 Window Menu



Usage

The menu must be placed in a window near the entrance using a standard cable structure. The cables and fixtures should be black.

3.14 Labelling System - Shelf Labels

name of product cals 200

description of the product goes here and continues in the second line and description of the product goes here goes here

eat in £2.95 take out £2.95

75mm

SPARKLING WATER

£0.90

50mm

50mm

75mm

FRESH JUICE

+ingredients here

£2.90

75mm

STILL WATER

£0.90

75mm

Production Spec

Format: 75mm x 50mm

Material: perforated DIN A4 sheet 140gsm

Supplier

Business Support Solutions kevin@bss503.co.uk

Template File path

> 02_Templates > 02_Label

50mm

50mm

3.14 Labelling System – Template

name of product cals 200 description of the product goes here and continues in the second line and description of the product goes here goes here	name of product cals 200 description of the product goes here and continues in the second line and description of the product goes here goes here	name of product cals 200 description of the product goes here and continues in the second line and description of the product goes here goes here
eat in £2.95 take out £2.95	eat in £2.95 take out £2.95	eat in £2.95 take out £2.95
name of product cals 200 description of the product goes here and continues in the second line and description of the product goes here goes here	name of product cals 200 description of the product goes here and continues in the second line and description of the product goes here goes here	name of product cals 200 description of the product goes here and continues in the second line and description of the product goes here goes here
eat in £2.95 take out £2.95	eat in £2.95 take out £2.95	eat in £2.95 take out £2.95
name of product cals 200 description of the product goes here and continues in the second line and description of the product goes here goes here eat in £2.95 take out £2.95	name of product cals 200 description of the product goes here and continues in the second line and description of the product goes here goes here eat in £2.95 take out £2.95	name of product cals 200 description of the product goes here and continues in the second line and description of the product goes here goes here eat in £2.95 take out £2.95

Production Spec

Format: 75mm x 50mm

Material: 9 perforated DIN A4 sheet 140gsm

Supplier

Business Support Solutions kevin@bss503.co.uk

Template File path

> 02_Templates > 02_Label

Designed

Status

3.14 Labelling System – Template

FRESH JUICE +ingredients here	SPARKLING WATER	STILL WATER
£2.90	£0.90	£0.90
FRESH JUICE +ingredients here +ingredients here	SPARKLING WATER	STILL WATER
£2.90	£0.90	£0.90
FRESH JUICE +ingredients here +ingredients here +ingredients here	SPARKLING WATER	STILL WATER
£2.90	£0.90	£0.90

Production Spec

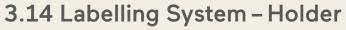
Format: 75mm x 50mm

Material: 9 perforated DIN A4 sheet 140gsm

Supplier
Business Support Solutions
kevin@bss503.co.uk

Template File path
> 02_Templates
> 02_Label

StatusDesigned





Production Spec

Format: A8, one size Material: Plastic Product number: No.909–A8P No.456

Supplier

Alplas alplas.com

3.14 Labelling System – Salad Bar Labels

name of product

cauliflower hummus

details about product

made this morning!

name of product

heart of palm

large labels 26mm x 160mm

name of product

apple

details about product

farm to table from Chegworth Farm

name of product

broccoli

large labels 26mm x 105mm

Production Spec

Format: 26mm x 160mm, 26mm x 105mm

Material: Paper

Supplier Home printed Template File path
> 01_Final Artwork
> 01_Print Applications

3.14 Labelling System – Salad Bar Label Holder



Production Spec

Format: 160mm x 26mm, 105mm x 26mm

Material: Plastic

Product Number: No.1022-17

Supplier

alplas.com

3.14 Labelling System - Counter Labels

name of product cals 200

description of the product goes here and continues in the second line and description of the product goes here.

eat in £2.95 take out £2.95

60mm



60mm



60mm

60mm 60mm

3.14 Labelling System – Template

name of product cals 200 description of the product goes here and continues in the second line and description of the product goes here. eat in £2.95 take out £2.95	name of product cals 200 description of the product goes here and continues in the second line and description of the product goes here. eat in £2.95 take out £2.95	name of product cals 200 description of the product goes here and continues in the second line and description of the product goes here. eat in £2.95 take out £2.95
name of product cals 200 description of the product goes here and continues in the second line and description of the product goes here. eat in £2.95 take out £2.95	name of product cals 200 description of the product goes here and continues in the second line and description of the product goes here. eat in £2.95 take out £2.95	name of product cals 200 description of the product goes here and continues in the second line and description of the product goes here. eat in £2.95 take out £2.95
name of product cals 200 description of the product goes here and continues in the second line and description of the product goes here. eat in £2.95 take out £2.95	name of product cals 200 description of the product goes here and continues in the second line and description of the product goes here. eat in £2.95 take out £2.95	name of product cals 200 description of the product goes here and continues in the second line and description of the product goes here. eat in £2.95 take out £2.95
name of product cals 200 description of the product goes here and continues in the second line and description of the product goes here. eat in £2.95 take out £2.95	name of product cals 200 description of the product goes here and continues in the second line and description of the product goes here. eat in £2.95 take out £2.95	name of product cals 200 description of the product goes here and continues in the second line and description of the product goes here. eat in £2.95 take out £2.95

Production Spec

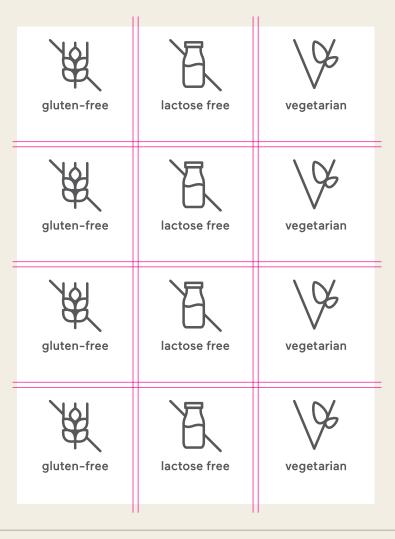
Format: 60mm x 60mm

Material: self adhesive printable

Supplier uk.onlinelabels.com

Template File path
> 02_Templates
> 02_Label

3.14 Labelling System – Allergy Legend



Production Spec

Format: 60mm x 60mm Print: digital print ial: Cyclus Offset 300gsm Supplier
Oldacres
Richard Brown
services@oldacres.co.uk

Artwork File path
> 01_Final Artwork
> 01_Print Applications

StatusDesigned

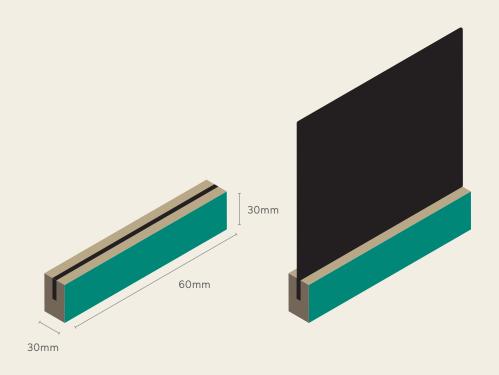
3.14 Labelling System - Chalkboards



Production Spec

Format: 60mm x 60mm Material: laminated Chalkboard Supplier
Daniel Bradley
dan@danielbradley.co.uk

3.14 Labelling System - Counter Label Holders





Production Spec

Format: 30mm x 30mm x 60mm Material: different coloured laminated

holder for chalkboards

plywood

Supplier
Daniel Bradley
dan@danielbradley.co.uk

Mind Design

olive+squash brand guidelines

145

3.15 Table Card

Title **SOUP IT CREATE YOUR OWN** Content We encourage you to make zucchini+ginger 製 温 學 £3.80 your own salad, soup or wrap. zucchini, ginger, onions, spices With ingredients as good as suggested topping: ours you really can't go wrong, crushed almonds so get creative! leek+potato ¥ \% £3.80 leeks, potatoes, shallots, cream suggested topping: Website oliveandsquash.co.uk oliveandsquash.co.uk

Production Spec

Format: 105mm x 148mm Print: digital printed

Material: Cyclus Offset 350gsm

Supplier Oldacres Richard Brown services@oldacres.co.uk Artwork File path
> 01_Final Artwork
> 00_Print Applications

Mind Design


3.15 Table Card - Holder

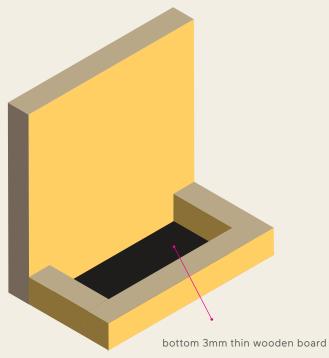


Production Spec

Format: 125mm x 168mm x 15mm Material: yellow or orange coloured laminated Plywood Supplier
Daniel Bradley
dan@danielbradley.co.uk

3.16 Holder - Take-Away Menu

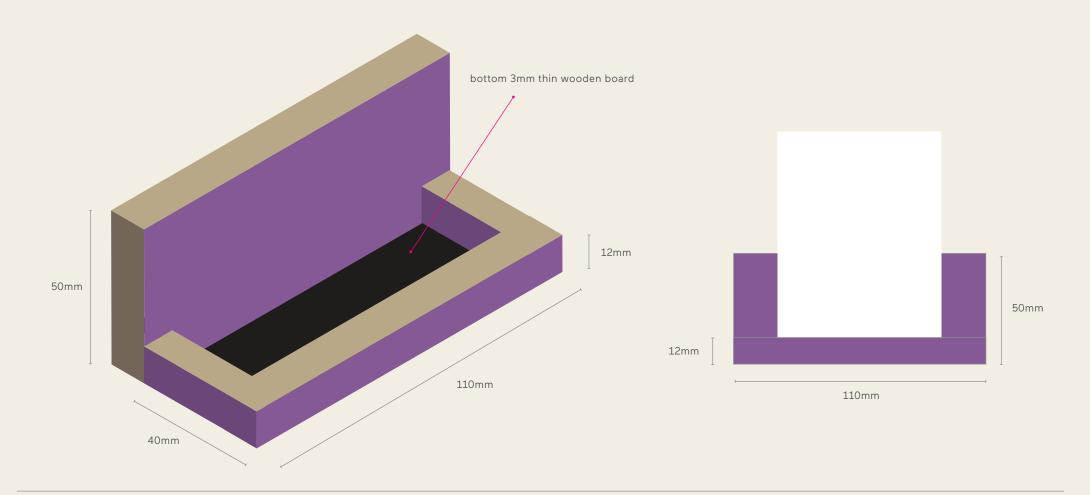




Production Spec

Format: 140mm x 140mm x 50mm Material: yellow laminated Plywood Supplier
Daniel Bradley
dan@danielbradley.co.uk


3.16 Holder – Customer Feedback and Suggestion Card



Production Spec

Format: 50mm x 110mm x 40mm Material: laminated Plywood Supplier
Daniel Bradley
dan@danielbradley.co.uk

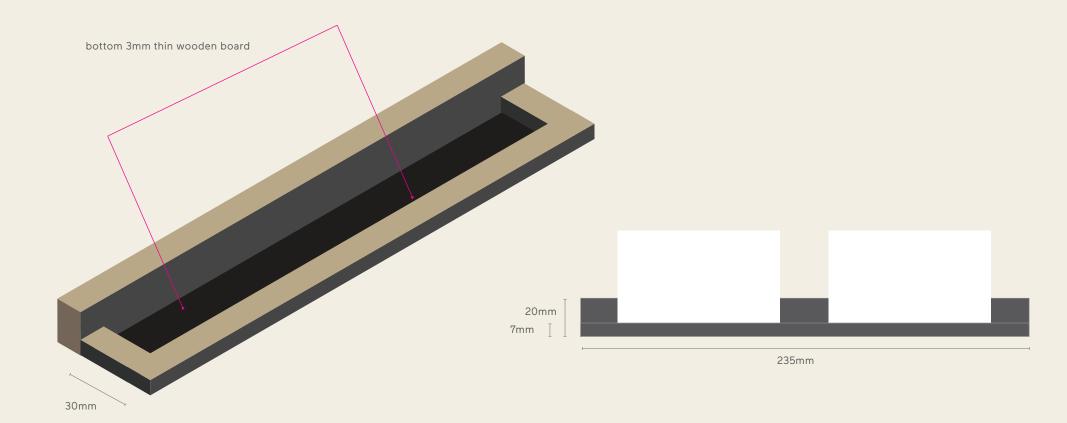
3.16 Holder – Suggestion box



Production Spec

Format: 140mm x 140mm x 140mm Material: laminated Plywood Supplier
Daniel Bradley
dan@danielbradley.co.uk

3.16 Holder - Loyalty and Shop Card



Production Spec

Format: 30mm x 235mm x 7mm Material: laminated Plywood Supplier
Daniel Bradley
dan@danielbradley.co.uk

3.16 Holder - Label Stick



Production Spec

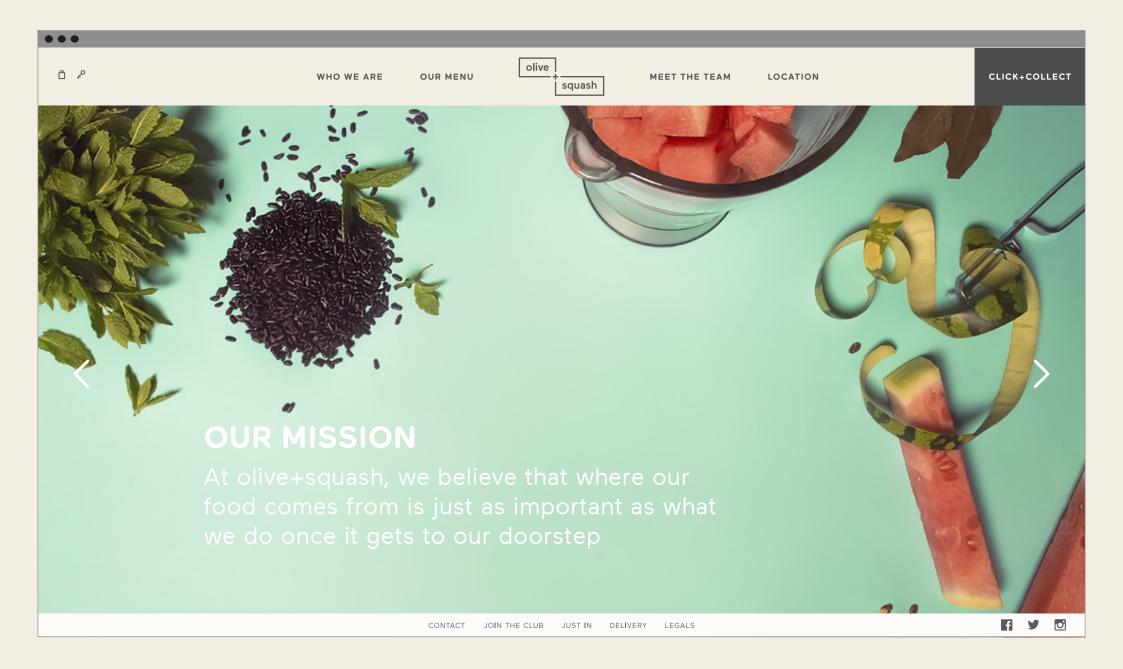
Format: 60mm x 100mm Material: laminated Chalkboard Supplier
Daniel Bradley
dan@danielbradley.co.uk

4 DIGITAL

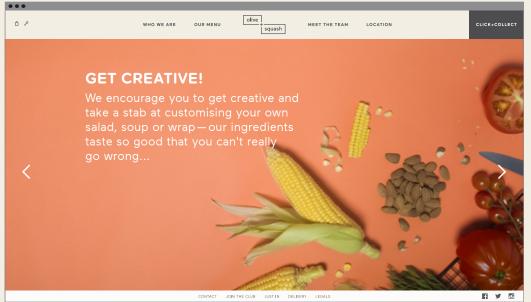
olive+squash brand guidelines

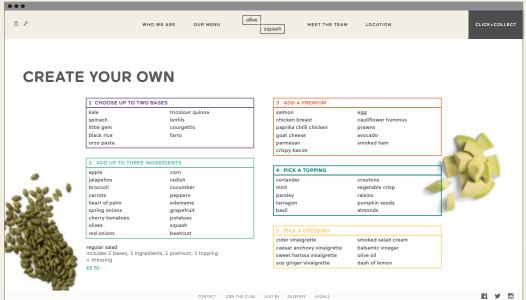
4.1 Website - Home

Mind Design

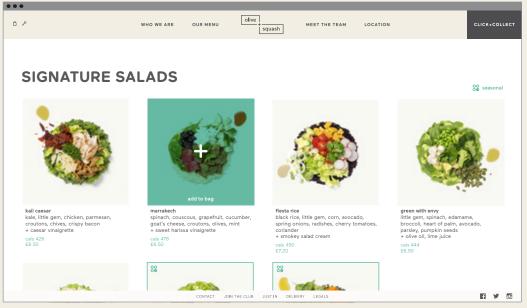


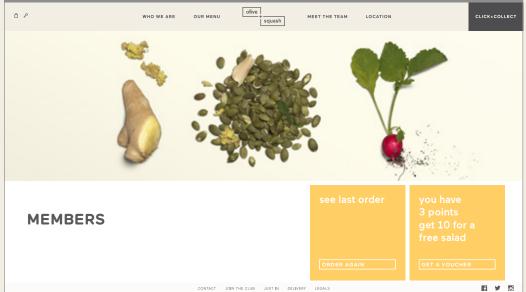
4.1 Website - Home



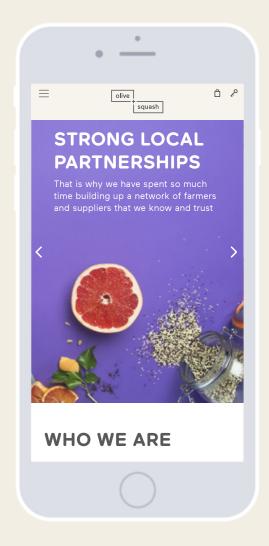


4.1 Website - Home



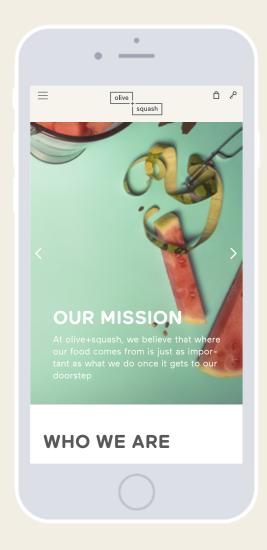


4.1 Website - Mobile





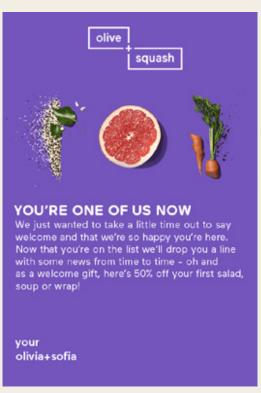
4.1 Website - Mobile



		۵ ه
CHECK C	TUT	
BILLING INFO	RMATION	
First Name		
Last Name		
Email Address		
Country		
Card Type		
Card Number		
Expiration Day		
CVV		
Cardholder		
I accept the privac	y policy and terms of use	
PAY+CHECK	OUT	

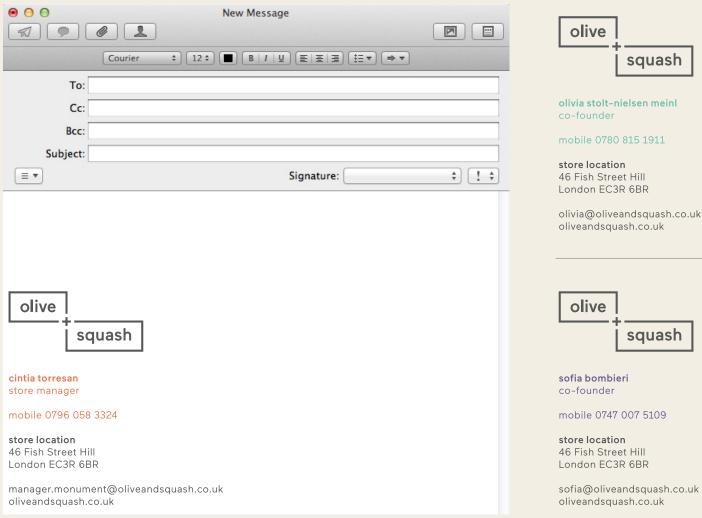
4.2 Newsletter







4.3 Email Signature





4.4 Social Media Assets




Instagram logo use small monogram version



Facebook logo use small monogram version

4.4 Social Media Assets





Pattern

Background image with text



our prawns are from fisher man Joe read the story about Joe below in our facebook feed




Advert specific dish

Coloured boxes

Facebook title image

4.5 Animated Logo

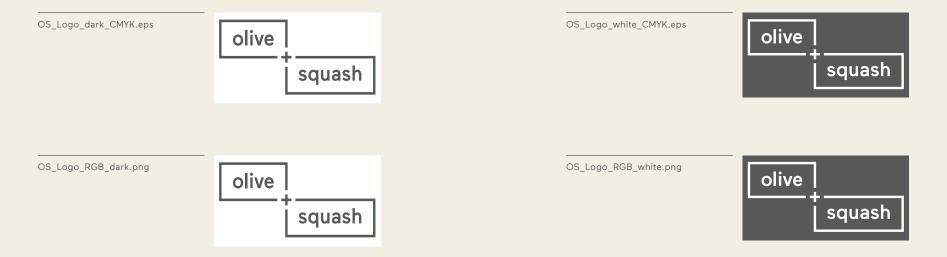


162

APPENDIX

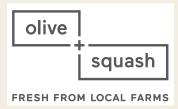


Logo

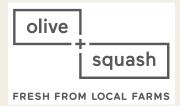


Logo Strapline

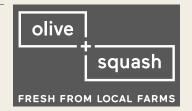
OS_LogoStrapline_dark_ CMYK.eps



OS_LogoStrapline_RGB_ dark.png



OS_LogoStrapline_white_ CMYK.eps



OS_LogoStrapline_RGB_white.



Monogram

OS_Monogram_dark_CMYK.eps



OS_Monogram_white_CMYK.eps



OS_Monogram_small_dark_ CMYK.eps



OS_Monogram_small_white_ CMYK.eps



OS_Monogram_RGB_ dark.png



OS_Monogram_RGB_ white.png



OS_Monogram_small_RGB_dark.png




OS_Monogram_small_RGB_ white.png



Pattern

OS_pattern.eps



Pictograms – Ingredients

OS_Pictogram_apple.eps



OS_Pictogram_cheese.eps



OS_Pictogram_onion.eps



OS_Pictogram_spinach.eps



OS_Pictogram_banana.eps



OS_Pictogram_garlic.eps



OS_Pictogram_paprika.eps



OS_Pictogram_stillwater.eps



OS_Pictogram_broccoli.eps



OS_Pictogram_leek.eps



OS_Pictogram_prawn.eps



OS_Pictogram_tomato.eps



OS_Pictogram_carrot.eps



OS_Pictogram_mushroom.eps



OS_Pictogram_sparklingwater.eps



Pictograms - Allergy Legend

OS_Pictogram_apple.eps



OS_Pictogram_banana.eps



OS_Pictogram_broccoli.eps



Pictograms - Menu

OS_Pictogram_create.eps



OS_Pictogram_signaturesoup.eps



OS_Pictogram_white_create.eps



OS_Pictogram_white_signature-soup.eps



OS_Pictogram_signaturesalad.eps



OS_Pictogram_drink.eps



OS_Pictogram_white_signaturesalad.er



OS_Pictogram_white_drink.eps



OS_Pictogram_wrap.eps



OS_Pictogram_white_wrap.eps



OS_Pictogram_breakfast.eps



OS_Pictogram_white_breakfast.



Pictograms - Website



OS_Pictogram_wifi.eps

OS_Pictogram_arrow_4.eps

Pictograms – Signage

OS_Pictogram_disable.eps OS_Pictogram_arrow_1.eps OS_Pictogram_bathroom.eps OS_Pictogram_arrow_2.eps OS_Pictogram_litter.eps OS_Pictogram_arrow_3.eps

OS_Pictogram_arrow_4.eps

Mind Design Ltd. Unit 33A, Regent Studios 8 Andrews Road London E8 4QN – UK

+44 (0)20 7254 2114 info@minddesign.co.uk www.minddesign.co.uk